

# **Product Guide**





PIONEERING > ADVANCED > SOLUTIONS

Thank you for your interest in Click Bond and the wide range of solutions we've developed to unlock the potential of your designs, to help you transform them into



high-performance products, and to solve your manufacturing and repair challenges.

Enhancing our customers' competitiveness is Click Bond's primary mission. We look forward to supporting you with our broad capabilities, from design and applications engineering, to high quality manufacturing, to global training and customer support.

Karl Hutter President and Chief Executive Officer



**Proudly serving the aerospace industry since 1987,** Click Bond supports global leaders in the design and manufacture of high performance platforms and systems. Over nearly thirty years, we've expanded our reach, bringing our capabilities and the benefits of adhesive bonded fastening to bear on the technical challenges of the marine, energy, and other industrial sectors.

We pioneer advanced solutions in the field of assembly hardware, utilizing our knowledge of the industries we serve and our customers' challenges, the latest developments in material and process science, and our diverse and advanced manufacturing capabilities.

The result is a line of elegant and innovative fastening solutions specifically developed to enable your designs and to make your products lighter, stronger, faster, safer, higher-value, and longer-lived. In other words, Click Bond products and the support behind them simply make you more competitive in today's challenging marketplace.



Click Bond, Inc. is headquartered in Carson City, Nevada, with additional manufacturing facilities in Watertown, Connecticut and Saltney, Wales, United Kingdom. A dedicated network of field-support professionals and authorized distributors support our customers, worldwide.



# Strong Bonds. Easy Installations.

Click Bond adhesive-bonded fastener products are provided with proprietary installation fixtures that ensure consistent, high-strength bonded attachment to structure.

By providing continuous positive pressure to the bondline during adhesive cure, our fixturing technology ensures that optimum results are achieved with every installation. Additionally, these fixtures facilitate accurate fastener positioning.

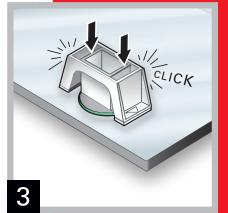
In concert with a Click Bond structural adhesive properly selected for the intended application, our fixturing technology and proven surface preparation processes allow secure attachment to a wide variety of metals, thermoplastics, and composites.

Our simple, three-step installation sequence delivers consistent, high-performance results while streamlining manufacturing flows and reducing the cost of product manufacture, retrofit, and repair.



Prepare Surface





Bond Fastener

NOTE: Installation details vary depending on substrate and part type.

# PIONEERING > ADVANCED > SOLUTIONS

# Adhesive-Bonded Fastener Technology

# **ADVANTAGES**



# IMPROVES CYCLE TIME

Adhesive-bonded fastening solutions maximize design and work sequence flexibility while reducing assembly time.

# 2 REDUCES FOREIGN OBJECT DAMAGE (FOD)

By eliminating the need for rivets, washers, and bolts, FOD risk is reduced.

# AVOIDS ERRORS & REWORK

A major share of shop floor rework cost relates to misdrilled holes, eliminated by adhesive-bonded fastening.

**O** PRESERVES

STRUCTURAL INTEGRITY

and prevents fatigue crack initiation.

Elimination of structural holes,

removes stress concentrations,

# 6 REDUCES WEIGHT

Adhesive-bonded fastening delivers hole elimination and localized reinforcement, permitting reduced material, weight optimized structure.

# 5 PREVENTS CORROSION

Our fastening solutions integrate an adhesive barrier between the substrate and the fastener, preventing galvanic corrosion.

# **3** REDUCES PRODUCTION COSTS

Elimination of drilling and associated steps streamlines and derisks production processes and lowers total cost.

# SIMPLIFIES INSTALLATION & MAINTENANCE

Our easy, three-step installation process can be performed in the factory, at sea, or even on the battlefield, facilitating production, retrofits, and repairs.

# **Adhesive-Bonded Fastening Solutions**

# **Benefits Across Industries**

# Aerospace

- Reduces installation cost
- Improves production span time
- Simplifies installation
- Enhances structural properties in metals and composites
- Eliminates crack starting holes in metals and composites
- Avoids drilling related rework and repair
- Reduces foreign object damage (FOD) risk
- Prevents corrosion
- Permits attachment to stress and fatigue critical structure
- Elminates leak paths
- Reduces weight
- Meets industry hardware standards
- Simplifies system retrofits and upgrades
- Facilitates field repair and support

# **Unmanned Systems**

- Reduces assembly cost
- Reinforces lightweight materials
- Enables weight reduction
- Facilitates payload integration and modification

# **Equipment & Facilities**

- Eliminates welding
- Simplifies installation
- Eliminates drilled holes
- Facilitates modification & repair
- Prevents galvanic corrosion

- Marine & Offshore (Oil & Gas)
- Eliminates need for hot work, fire watch, and gas freeing
- Maximizes design and work sequence flexibility
- Facilitates and simplifies repairs at sea
- Protects against galvanic corrosion

# **Ground Vehicles**

- Eliminates welding
- Minimizes corrosion and leak paths
- Facilitates field upgrades and repairs
- Reduces risk of damage to sensitive electronics

# A Collaborative Engineering Approach

- Concept to Sustainment
- Multi-Industry Expertise
- In-House Prototyping
- Agile and Responsive



At Click Bond we approach customer relationships as vital partnerships. Our engineers and scientists strive to be a virtual extension of our customers' design teams. This capability is an essential aspect of who we are.

Throughout our history, we have focused on tackling the tough problems and redefining what's possible in the assembly of platforms and systems in the aerospace, marine, energy, and industrial sectors.

Our in-house prototyping capabilities enable us to experiment with new ideas and collaboratively refine designs. Our manufacturing experts drive refinements in our production processes to maximize quality, increase customer value, and shorten lead times.

Click Bond field support professionals ensure that our customers receive on-site technical training focused on reinforcing reliable installation techniques. The entire Click Bond team is dedicated to partnering with our customers every step of the way, from concept to sustainment, to enhance our relationships and our customers' competitiveness.

While a focus on day-to-day operations supporting customer requirements is paramount, research and development remains a key priority as we pioneer the next generation of fastening solutions.

# **TABLE OF CONTENTS**



Nutplates	•••	2
Applications		2
Features		3
Diagramming a Part Number		4
Material Options		5
Thread Sizes		5
Standard Nutplates		6
Sealed Nutplates		7
Sleeved Nutplates		

Applications	8
Features	9
Diagramming a Part Number	10
Material Options	11
Thread Sizes & Length Options	11
Studs	12
Standoffs	13

Mounts 14	4
-----------	---

Applications	14
Features	15
Cable-Tie Mounts	16
Swivel Cable-Tie Mounts	17
Line Clamp Supports	17
Insulation Blanket Mounts	18
Nutplate Brackets	18
PINCHMOUNT <sup>®</sup> Bonded Brackets	19
Clasp & Specialty Mounts	19

ACRES <sup>®</sup> Sleeves	20
Applications	20
Features	21
Diagramming a Part Number	22
Internal Diameters	23
Surface Finishes & Fixture Types	23
PANDOR <sup>®</sup> Sleeves	
BOLTMOD <sup>®</sup> Sleeves	25

Bushings	26
Applications	26
Features	
Diagramming a Part Number	
Material Options	
Thread Sizes & Grip Lengths	
Threaded Bushings Through-Hole Bushings	
	31
Click Patch <sup>®</sup>	32
Applications	
Features	
Flat & Domed Patches	
LoMas <sup>™</sup> Screws	34
Applications	34
Features	
Weight Comparison Chart	
Diagramming a Part Number	
Length Options	
Performance Ratings	37
Worldwide Locations	38
Adhesives	10
Features	
Adhesive Products	
Adhesive Cartridges & Kits Adhesive Dispensers & Accessories	
Adhesive Dispensers & Accessories	44
Quality Manufacturing	45
Tools	10
Features	
Mandrel Pulling Tools	
Bond Strength Testers	48
Part Number Index	49

# NUTPLATES



Reduce hole count, reduce cost, increase performance and structural life.





Click Bond's adhesive-bonded rivetless nutplates eliminate the drilling of attachment rivet holes traditionally associated with nutplate installation, preserving structural integrity and longevity, enabling weight savings, and reducing installation, rework, and repair time and cost.

All Click Bond nutplates conform to the performance requirements of NASM25027 and other high-performance OEM specifications including those requiring 50 cycle reusability with stainless steel or titanium bolts. Click Bond adhesive-bonded nutplates are FAATSO approved, allowing direct substitution for traditional riveted nutplates.

Unlike other rivetless nutplate systems that incorporate mechanical retention features, Click Bond's adhesive-bonded nutplates are not grip specific and their installation does not generate structural stress concentrations nor require removal of parent material. Rather, a fast curing structural adhesive secures the nutplate to structure. Should a repair or modification necessitate nutplate removal, approved non-destructive methods are available.

Disposable installation fixtures are included with every nutplate. This proprietary technology centers the nutplate on the fastener hole, protects the nut threads from adhesive fouling, and clamps the nutplate under positive pressure while the adhesive cures, ensuring optimum bond strength and consistency.



# APPLICATIONS

- Access Panels
- Structural Skins
- Structural Mate & Assembly
- Galleys & Lavatories
- Hinge & Fitting Attachments
- Stress & Fatigue Critical Areas
- Floorboards
- Interiors & Cockpits
- Wind Screens
- Canopy Frames
- Control Surfaces
- Pressure Bulkheads
- Fairings & Pods
- Instrument Panels
- Equipment Racks
- Fuel & Fluid Tanks
- Pressurized Vessels
- Payload Covers
- Antennas & Systems
- Payload Hardpoints
- Engine Bays
- Door Frames
- UAV Structures



Click Bond's adhesive-bonded rivetless nutplates simplify the closeout process for structural areas with no backside access, including attachment of removable skins and access panels, completion of structural mate joints, installation of equipment, and securing of radomes, fairings, and antennas.

# **Features**

- Proprietary disposable fixture delivers optimal bond strength and repeatable, reliable installations
- Fixtures are color-coded for size identification
- Significantly reduces installation and rework
- Compatible with metal and composite structures

- Imperial and metric thread sizes in diameters from 04-40 to 1/2-20 and from M3 to M10
- Replaceable nut element, high reuse, extended float, and sealed variants available
- Multiple nut element counterbores / thread reliefs available

# Standard

Secure panels, skins, and access covers in applications where fluid or pressure sealing is not required. Variants with clip and bracket retained nut elements permit post-installation nut replacement. Double and triple nut configurations are also available.

# Sealed

Ideal for closeout of fluid-filled bays and tanks or pressure vessels, sealed nutplates are suitable for submerged application in aerospace fuels and industrial fluids when installed with compatible adhesives.



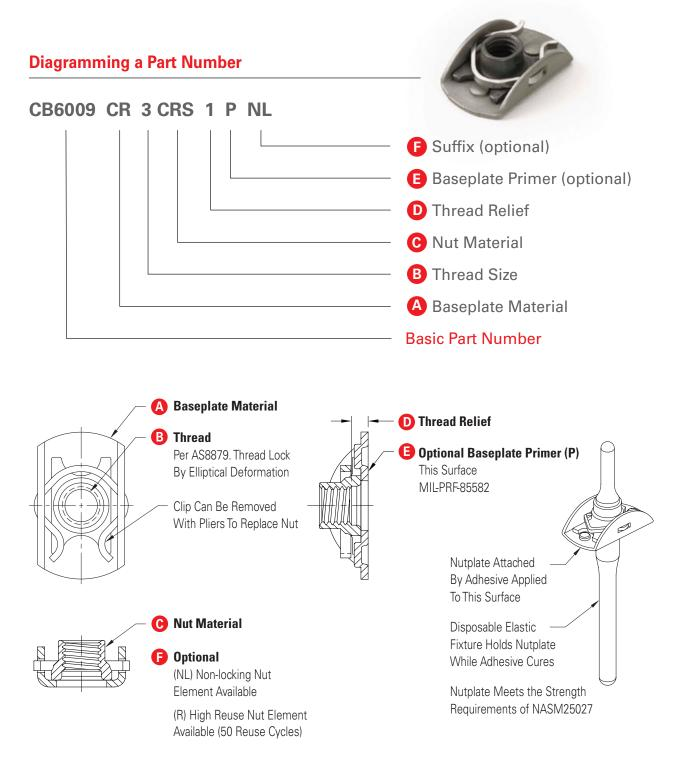
# Sleeved

Sleeved nutplates combine adhesive bonding and ACRES<sup>®</sup> sleeves, delivering enhanced protection of the hole bore. FLEXBOND<sup>®</sup> (Fatigue Life Extension) nutplates incorporate a mandrel-expanded sleeve to create the ultimate solution for structural fatigue life enhancement and nutplate installation, in one easy process.



# How Our Part Numbers Work

This product guide lists the basic part numbers (for example, CB6009). The full part number is specified by adding further details, such as material and thread codes, to the basic part number. A sample part number is illustrated here as an example. A representative of Click Bond Sales will help you determine the right part number for your application.



# PIONEERING > ADVANCED > SOLUTIONS



# How Our Part Tables Work

CB6009	CR	;	3	CRS		1	
Basic Part	Baseplate	Threa	d Size	Nut Material	Thread	Relief	Baseplate
Number	Material	Imperial	Metric	Nut Muteriul	Imperial	Metric	Style
CB6009	A, AA, CR (P)	08, 3, 4, 5, 6, 7, 8	4M, 5M, 6M, 8M, 10M	– , CRS, CRT	1, 2, 3, 4, 5, 6	1, 4, 6, 8, 10, 12	2 Lug C

# **Material Options**

#### **Baseplate Material**

A = Aluminum

- AA = Anodized Aluminum
- CR, CRA = A-286/304 CRES Passivated
- C = Carbon/Epoxy,  $350^{\circ}$ F Cure
- $G = Glass/Epoxy, 250^{\circ}F$  Cure
- $E = Glass/Epoxy, 350^{\circ}F$  Cure
- (P) = Optional Primer Available

#### **Nut Material**

, CR, CRA = A-286 CRES Passivated
 CRS = CRES Silver Plate
 CRT = CRES Copper Plate

High reuse nut elements available

# **Baseplate Styles**



NOTE: C and B styles permit nut element replacement

# **Thread Sizes**

Thread Sizes					
	Imperial	Metric			
Code	Size	Code	Size		
04	.1120-40	3M	MJ3 x 0,5		
06	.1380-32	4M	MJ4 x 0,7		
08	.1640-32	5M	MJ5 x 0,8		
3	.1900-32	6M	MJ6 x 1,0		
4	.2500-28	8M	MJ8 x 1,0		
420	.2500-20	10M	MJ10 x 1,25		
5	.3125-24				
6	.3750-24				
7	.4375-20				
8	.5000-20				

# **Thread Relief**

Multiple thread relief options are available on many nutplates and vary by part number and thread size. A representative of Click Bond Sales will help you determine the best solution for your application.

# Standard Nutplates Product images not to scale.











No Lug	1 Lug	2	Lug	2 Nut Channel	3 Nut Chanr	iel	
<b>Basic Part</b>		Threa	d Size	Nut	Thread	l Relief	Baseplate
Number	Material	Imperial	Metric	Material	Imperial	Metric	Style
CB2009	A, AA, CR, CRA, (P)	08, 3	4M, 5M	CR, CRA	None, 2, 3, 4, 5, 6	None, 2, 3, 4, 5, 6	2 Lug B
CB2011	A, AA, CR, CRA, (P)	08, 3	4M, 5M	CR, CRA	None, 2, 3, 4, 5, 6	None, 2, 3, 4, 5, 6	1 Lug B
CB3009	A, AA, CR, CRA, (P)	4, 420	6M	CR, CRA	None, 2, 3, 4, 5, 6	None, 2, 3, 4, 5, 6	2 Lug B
CB3011	A, AA, CR, CRA, (P)	4, 420	6M	CR, CRA	None, 2, 3, 4, 5, 6	None, 2, 3, 4, 5, 6	1 Lug B
CB4009	C, E, G	08, 3, 4	4M, 5M, 6M	CR, CRA	None, 2, 3, 4, 5, 6	None, 2, 3, 4, 5, 6	2 Lug B
CB4011	C, E, G	08, 3, 4	4M, 5M, 6M	CR, CRA	None, 2, 3, 4, 5, 6	None, 2, 3, 4, 5, 6	1 Lug B
CB6003	CR, (P)	08, 3, 4, 5, 6, 7, 8	4M, 5M, 6M, 8M, 10M	– , CRS	1, 2, 3, 4, 5, 6	1, 4, 6, 8, 10, 12	No Lug C
CB6009	A, AA, CR, (P)	08, 3, 4, 5, 6, 7, 8	4M, 5M, 6M, 8M, 10M	– , CRS, CRT	1, 2, 3, 4, 5, 6	1, 4, 6, 8, 10, 12	2 Lug C
CB6011	A, AA, CR, (P)	08, 3, 4, 5, 6, 7, 8	4M, 5M, 6M, 8M, 10M	– , CRS	1, 2, 3, 4, 5, 6	1, 4, 6, 8, 10, 12	1 Lug C
CB6012	CR, (P)	08, 3, 4, 5	4M, 5M, 6M, 8M	– , CRS	1, 2, 3, 4, 5, 6	1, 4, 6, 8, 10	2 Nut Channel C
CB6013	CR, (P)	08, 3, 4, 5	4M, 5M, 6M, 8M	– , CRS	1, 2, 3, 4, 5, 6	1, 4, 6, 8, 10	3 Nut Channel C
CB6014	CR, (PS)	04, 06, 08, 3, 4, 5	3M, 4M, 5M, 6M, 8M	-	1	1	2 Lug F
CB8009	A, AA, CR, (P)	08, 3, 4, 5, 6	4M, 5M, 6M, 8M, 10M	– , CRT	1, 2, 3, 4, 5, 6	None, 4, 6, 8, 10, 12	2 Lug C
CB8011	A, AA, CR, (P)	08, 3, 4, 5, 6	4M, 5M, 6M, 8M, 10M	– , CRT	1, 2, 3, 4, 5, 6	None, 4, 6, 8, 10, 12	1 Lug C
CB9197	CR, (P)	3, 4	NA	-	1, 2, 3, 4, 5, 6	NA	2 Lug F

# **Baseplate Material**

A = Aluminum AA = Anodized Aluminum CR, CRA = A-286/304 CRES Passivated C = Carbon/Epoxy, 350°F Cure G = Glass/Epoxy, 250°F Cure E = Glass/Epoxy, 350°F Cure (P) = Optional Primer Available (PS) = Primer Standard

#### **Nut Material**

, CR, CRA = A-286 CRES Passivate(
 CRS = CRES Silver Plate
 CRT = CRES Copper Plate

High reuse nut elements available

# C = Clip Retained B = Bracket Retained F = Foldover NOTE: C and B styles permit

**Baseplate Style** 



NOTE: C and B styles permit nut element replacement

# PIONEERING > ADVANCED > SOLUTIONS

# <u>CLICK</u>

# Sealed Nutplates Product images not to scale.











2	Lug
	-

1 Lug	1 Lug	2 L	ug	2 Lug	2 Lug		
Basic Part	Dome and	Threa	d Size		Thread	Relief	Baseplate
Number	Washer Material	Imperial	Metric	Nut Material	Imperial	Metric	Style
CB6008	CR, ACR, (P)	08, 3, 4, 5, 6, 7, 8	4M, 5M, 6M, 8M	-	2, 3, 4, 5, 6, 7, 8	3, 4, 6, 8, 10	1 Lug
CB6010	CR, ACR, (P)	08, 3, 4, 5, 6, 7, 8	4M, 5M, 6M, 8M	_	2, 3, 4, 5, 6, 7, 8	3, 4, 6, 8, 10	2 Lug
CB8008	CR, ACR, (P)	08, 3, 4, 5, 6, 7, 8	NA	-	2, 3, 4, 5, 6, 7, 8	NA	1 Lug
CB8010	CR, ACR, (P)	08, 3, 4, 5, 6, 7, 8	NA	_	2, 3, 4, 5, 6, 7, 8	NA	2 Lug
CB9356	CR, ACR, (P)	3	NA	CR	None, 3, 4, 5, 6, 7	NA	2 Lug (EF)

# **Dome and Washer Material**

CR = A-286 CRES Passivated ACR = Anodized Aluminum Washer A-286 CRES Dome (P) = Optional Primer Available

Sleeved Nutplates Product images not to scale.

# **Nut Material**

-, CR = A-286 CRES Passivated

(EF) = Extended Float





2 Lug FLEX Sleeve 2 Lug Flared Sleeve



2 Lug Sealed FLEX Sleeve



2 Lug Sealed FLEX Sleeve



# **Installation tools** available, refer to page 48 in the **Tool Section.**

2 Lug Straight Sleeve

Basic Part Number	Baseplate or Dome and Washer Material	Thread Size Imperial	Nut Material	Thread Relief Imperial	Baseplate Style	Sleeve Type
CB6109	A, AA, CR, (P)	08, 3, 4, 5, 6	– , CRS	1, 2, 3, 4, 5, 6	2 Lug C	Flared
CB6209*	A, AA, CR, (P)	08, 3, 4, 5, 6	– , CRS	1, 2, 3, 4, 5, 6	2 Lug C	Straight
CB6307	A, AA, CR, (P)	3, 4	– , CRS	1, 2, 3, 4, 5, 6	Corner C	FLEX
CB6309	A, AA, CR, (P)	3, 4	– , CRS	1, 2, 3, 4, 5, 6	2 Lug C	FLEX
CB6310	CR, ACR, (P)	3, 4	-	2, 3, 4, 5, 6, 7, 8	2 Lug Sealed	FLEX
CB6311	A, AA, CR, (P)	3, 4	– , CRS	1, 2, 3, 4, 5, 6	1 Lug C	FLEX
CB6347	A, AA, CR, (P)	3, 4	– , CRS	1, 2, 3, 4, 5, 6	Corner C	FLEX
CB6349	A, AA, CR, (P)	3, 4	_	1, 2, 3, 4, 5, 6	2 Lug C	FLEX
CB6490	CR, ACR, (P)	3, 4, 5	(same as baseplate)	2, 3	2 Lug Sealed	FLEX
CB9382	CR, (P)	08, 3	(same as baseplate)	.062	2 Lug F	FLEX
CB9392	CR, (P)	08	(same as baseplate)	.062	2 Lug F	FLEX
CB9530	CR, (P)	3	_	None, 3, 4, 5, 6, 7	2 Lug Sealed (EF)	Flared

#### **Baseplate Material**

A = AluminumAA, ACR = Anodized Aluminum CR = CRES Passivated (P) = Optional Primer Available

# **Nut Material**

- = A-286 CRES Passivated CRS = CRES Silver Plate

# **Sleeve Material**

**Sleeve Length** 

A-286 CRES Passivated Optional aluminum coating available

Sleeve lengths available from .031" to 1.000"

#### (EF) = Extended Float

\* Metric sizes available for CB6209

CLICKBOND.COM | +1-775-885-8000

# **STUDS & STANDOFFS**

# Unlock options, simplify installation and retrofit, and preserve structural integrity.





Click Bond's adhesive-bonded studs permit clamped attachment of wire bundles and tubing to structure where a through-bolt and nut combination is undesirable or impossible. They are also well suited for securing junction boxes, enclosures, or other modular equipment.

Larger diameter studs are ideal for heavier industrial and marine applications such as the attachment of deck boards, equipment, and furnishings to structural bulkheads and decks. Floating stud configurations address the rigorous requirements of high-shock environments.

Adhesive-bonded standoffs are suited for applications where separation between systems or components and structure is required. An extensive range of standoffs is available in multiple lengths and thread sizes with options for locking and non-locking threads.

Our new internally-fixtured studs and standoffs allow for installation in constrained footprint applications while reducing disposable waste and eliminating the step of fixture removal following adhesive cure.

Click Bond studs and standoffs are available in a variety of metal and composite materials and include installation fixtures that promote accurate positioning and hold the fastener under positive pressure while the adhesive cures, optimizing bond strength. Both internal and external fixtures are conducive to automated or robotic installation for high-volume applications.

# APPLICATIONS

#### Attachment of:

- Wiring
- Cables
- Tubing
- Lighting
- Insulation Blankets
- Audio / Video Systems
- Surveillance Equipment
- Acoustic Panels
- Signage
- Interior Panels
- Sensors
- Conduit
- Junction Boxes
- Modular Equipment
- Furniture
- Decking
- Grating
- Tooling
- Electrical Grounding
- Ballistic Panels
- Ducting
- Architectural Cladding

# Studs & Standoffs



Click Bond's bonded studs and standoffs provide the designer with new options for attachment of systems and modular components to structure, without drilling. By eliminating unnecessary holes in structure, bonded fasteners preserve structural integrity, enhance design flexibility, and extend product longevity in new construction or retrofit applications.

# **Features**

- Allows attachment to highly stressed, fatigue critical, pressurized, or fluid boundary structures
- Eliminates cost of drilling and related errors in systems installation
- Prevents galvanic corrosion and eliminates crack initiating holes

- Installation fixtures ensure optimal bondline and installation consistency
- Baseplate options include metallic, thermoset composite, and thermoplastic materials
- Imperial and metric thread sizes from 04-40 to 1/20 and from M3 to M16

# **Studs**

Studs permit clamped attachment of wire bundles and tubing to structure, or securing of enclosures, racks, or other modular equipment.

# Standoffs

Standoffs permit clamped attachment of wire bundles and tubing while providing separation from structure.

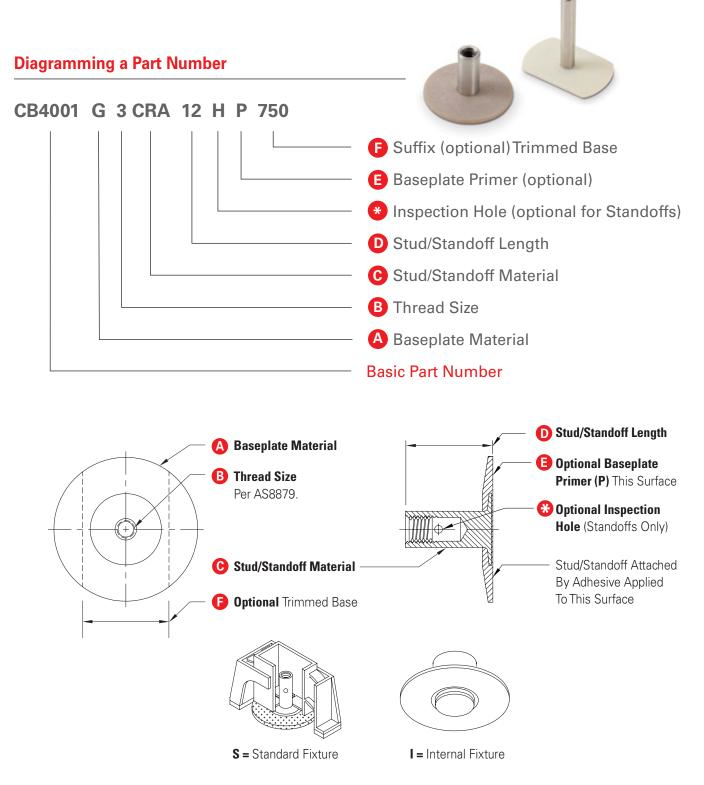






# How Our Part Numbers Work

This product guide lists the basic part numbers (for example, CB4001). The full part number is specified by adding further details, such as material and thread codes, to the basic part number. A sample part number is illustrated here as an example. A representative of Click Bond Sales will help you determine the right part number for your application.





# How Our Part Tables Work

CB4001	G	;	3	CRA	1	2			
Basic Part Number	Baseplate Material	Threa Imperial	nd Size Metric	Stud/Standoff Material	Stud/Stand Imperial	off Length Metric	Baseplate Imperial	Style & Size Metric	Fixture Type
CB4001	C, G, E, K, P, U, UC, V, VC (P)	06, 08, 3	3M, 4M, 5M	A, AA, CR, CRA, T	5, 6, 7, 8, 9, 10, 11, 12, 13, 14, 15, 16, 17, 18, 20, 22, 24	10M, 12M, 15M 20M, 25M, 30M, 35M	R = 1.25" Dia. T = .75" Width	R = 31,8mm Dia. T = 19,1mm Width	S

T = Titanium

K = Glass-Filled PEKK P = Glass-Filled PEEK

U = 30% Glass-Filled PEI

V = 40% Glass-Filled PEI

UC = 30% Carbon-Filled PEI

VC = 40% Carbon-Filled PEI

(P) = Optional Primer Available

# **Material Options**

- A = Aluminum AA = Anodized Aluminum CR, CRA, CRM = A-286/302/303/304/316 CRES Passivated C = Carbon/Epoxy, 350°F Cure G = Glass/Epoxy, 250°F Cure E = Glass/Epoxy, 350°F Cure
- Thread Sizes & Length Options

Fine Thread Sizes							
	Imperial		Metric				
Code	Size	Code	Size				
04	.1120-40	3M	MJ3 x 0,5				
06	.1380-32	4M	MJ4 x 0,7				
08	.1640-32	5M	MJ5 x 0,8				
3	.1900-32	6M	MJ6 x 1,0				
4	.2500-28	8M	MJ8 x 1,25				
5	.3125-24	12M	MJ12 x 1,75				
6	.3750-24						
7	.4375-20						
8	.5000-20						

Coarse Thread Sizes						
	Imperial	Metric				
Code	Size	Code	Size			
324	.190-24	14M	M14 x 1,5			
420	.250-20	16M	M16 x 2,0			
518	.312-18					
616	.375-16					
714	.437-14					
813	.500-13					
1011	.625-11					
1210	.750-10					

and the second s	
, and a second s	SP/
0	-
R = Round Base	T = Trimmed Base

Baseplate Styles

- STATE									
	Lengths								
	Imperial	Metric							
Code	Size	Code	Size						
4	.250	6M	6						
5	.312	8M	8						
6	.375	10M	10						
7	.437	12M	12						
8	.500	15M	15						
9	.562	20M	20						
10	.625	25M	25						
11	.687	30M	30						
12	.750	35M	35						
13	.812	40M	40						
14	.875	50M	50						
15	.937	75M	75						
16	1.000	100M	100						
17	1.062								
18	1.125								
20	1.250								
22	1.375								
24	1.500								
26	1.625								
28	1.750								
30	1.875								
32	2.000								

# Studs & Standoffs

Studs Product images not to scale.



#### Material

A = Aluminum

AA = Anodized Aluminum

CR, CRA, CRM = A-286/302/303/304/316

**CRES** Passivated

C = Carbon/Epoxy, 350°F Cure

 $G = Glass/Epoxy, 250^{\circ}F$  Cure

E = Glass/Epoxy, 350°F Cure

T = Titanium

K = Glass-Filled PEKK

P = Glass-Filled PEEK

U = 30% Glass-Filled PEI

V = 40% Glass-Filled PEI

UC = 30% Carbon-Filled PEI

VC = 40% Carbon-Filled PEI

(P) = Optional Primer Available

# Baseplate Style

R = Round Base T = Trimmed Base

# Fixture Type

S = Standard I = Internal

# Studs & Standoffs

# CLICK Bond

# Standoffs Product images not to scale.











CB4512 & CB4516



CB3201 & CB4001

CB4002





CB3001

JI	α	GD400	I	
				4

CB4201

· res		
	2	

CB5001

Basic Part	Baseplate	Threa	d Size	Standoff	Standoff	Length	Baseplate	Style & Size	Fixture
Number	Material	Imperial	Metric	Material	Imperial	Metric	Imperial	Metric	Туре
CB3001	same as standoff (P)	06, 08, 3	3M, 4M, 5M	A, AA, CR, CRA, T	6, 7, 8, 9, 10, 11, 12, 13, 14, 15, 16, 17, 18, 20, 22, 24	10M, 12M, 15M 20M, 25M, 30M, 35M	R = 1.25" Dia. T = .75" Width	R = 31,8mm Dia. T = 19,1mm Width	S
CB3201	same as standoff (P)	3, 4, 5, 6, 8, 324, 420, 518, 616, 813	NA	A, AA, CR, CRA, CRM	8, 9, 10, 11, 12, 13, 14, 15, 16, 17, 18, 20, 22, 24, 28, 32	NA	R = 2.00" Dia. T = 1.25" Width	NA	S
CB4001	C, G, E, K, P, U, UC, V, VC (P)	06, 08, 3	3M, 4M, 5M	A, AA, CR, CRA, T	5, 6, 7, 8, 9, 10, 11, 12, 13, 14, 15, 16, 17, 18, 20, 22, 24	10M, 12M, 15M 20M, 25M, 30M, 35M	R = 1.25" Dia. T = .75" Width	R = 31,8mm Dia. T = 19,1mm Width	S
CB4002	K, P, U, V (P)	08, 3	5M	Thread Insert Material CR	6, 8, 9, 10, 11, 12, 13, 14, 15, 16, 18, 20, 22, 24, 26	NA	R = 1.25" Dia. T = .75" Width	NA	S
CB4201	C, G, E	3, 4, 5, 6	NA	A, AA, CR, CRA, T	8, 9, 10, 11, 12, 13, 14, 15, 16, 17, 18, 20, 22, 24, 28, 32	NA	R = 2.00" Dia. T = 1.25" Width	NA	S
CB4512	K, P, U, V (P)	3	NA	Thread Insert Material CR	8, 9, 10, 11, 12, 13, 14, 15, 16, 17, 18, 20, 22, 24	NA	R = 1.25" Dia. T = .75" Width	NA	I
CB4516	same as standoff (P)	08, 3, 4	NA	V	7, 8, 10, 12, 14, 16, 18, 20, 22, 24, 26, 28, 30, 32	NA	R = 1.25" Dia. T = .75" Width	NA	Ι
CB5001	same as standoff (P)	06, 08, 3	3M, 4M, 5M	A, AA, CR, CRA, T	6, 7, 8, 9, 10, 11, 12, 13, 14, 15, 16, 17, 18, 20, 22, 24	10M, 12M, 15M 20M, 25M, 30M, 35M	R = 0.62" Dia.	R = 15,9mm Dia.	S

Line Clamp Support Accessories available, refer to page 17 in the Mounts Section.

# MOUNTS

# Unlock new possibilities in cable and tube routing, blanket installation, and systems retrofit.





# MOUNTS

Click Bond's adhesive-bonded mounts offer enhanced design flexibility for routing of systems and protective blankets in both new construction and retrofit applications. Bonded attachment eliminates drilling and the resulting compromises to structural integrity, cost, and restrictions arising from stress considerations.

Mounts are available with baseplates and bodies manufactured from a variety of metallic and non-metallic materials. The thermoplastic saddles of cable-tie mounts are available in swivel and fixed options with some models offering a latching hasp. Nutplate mounts allow retention of tubing and wire bundles with clamps.

Right angle configurations facilitate support of systems running along frames or through structural lightening holes while standoff mounts and cable trees provide separation between bundles and adjacent structure.

Insulation mounting components comprise a reusable system for retention of thermal and acoustic isolation blankets, featuring easy removal for periodic inspection or blanket replacement. Insulated retainers and isolated mounts deliver the ultimate in low-profile retention of high-performance thermal protection systems.

All mounts are supplied with installation fixtures that enable accurate positioning and clamp the bondline under positive pressure while the adhesive cures, optimizing bond strength and consistency. New internally-fixtured mounts not only provide a smaller footprint for constrained space applications but also eliminate the traditional fixture removal step and disposable waste.

# APPLICATIONS

#### Attachment of:

- Wiring & Cable
- Tubing & Hose
- Lighting
- Insulation Blankets
- Audio / Video
   Equipment
- Cameras
- Surveillance Equipment
- Acoustic Panels
- Sensors
- Conduit
- Strain Gauges
- Flight Test Equipment

CLICK Bond

Click Bond's mounts offer designers and installers enhanced flexibility in the routing and attachment of electrical, hydraulic, thermal and acoustic insulation, and other mechanical systems. With no drilling required, our mounts preserve structural integrity while reducing corrosion, fatigue, and costly damage resulting from misdrilled holes.

# **Features**

- Provides more installation options as location is not limited by hole placement
- Able to attach to fatigue critical structure
- Allows for safe installation in locations where welding or drilling could be hazardous
- Variable standoff heights available

# **Cable-Tie Mounts**

Mounts accommodate industry standard cable ties and straps, as well as Click Bond's own line of high-performance PEEK thermoplastic ties. A wide range of configurations delivers new flexibility in addressing cable routing challenges.

# **Insulation Blanket Mounts**

Components available to secure acoustic and thermal isolation systems to structure. Threaded and push-on/screw-off options available, allowing easy, repeatable removal for inspection or repair. Insulated thermal blanket-retainers and low-conductivity bonded fasteners combine to provide the ultimate in low-profile thermal isolation.

# **Bonded Brackets**

Assorted supports provide a range of options for routing cable, pipe, and tubing over, around, and through structural features. This category includes Click Bond's PINCHMOUNT<sup>®</sup> line of brackets for installation to free flanges without drilling.



- Simplifies routing of single wires, power cables, and bundles up to 2" diameter
- Saddles are available in several industry standard sizes







# Cable-Tie Mounts Product images not to scale.













CB4064

CB9120 & CB9151

-	
CB9257	1

CB9302

Basic Part	Baseplate	seplate Mount		Baseplate	Baseplate Style & Size		
Number	Material	Style	Length	Imperial	Metric	Туре	
CB4064	P, U, V (P)	Two-way Standoff	6, 8, 12, 16, 20, 24, 32	R = 1.25" Dia. T = 0.75" Width	NA	S	
CB4560	U, V (P)	Standard	NA	1.12" x 0.75"	NA	I	
CB4561	U, V (P)	Transverse	NA	1.12" x 0.75"	NA	I	
CB4564	P, U, V (P)	Two-way Standoff	6, 8, 12, 16, 20, 24, 32	R = 1.25" Dia. T = 0.75" Width	NA	I	
CB9120	V, VC	Standard	NA	1.13" x 0.75"	28,7mm x 19,1mm	S	
CB9151	V, VC	Transverse	NA	1.13" x 0.75"	28,6mm x 19,1mm	S	
CB9257	V, VC, VCE	Tree	Refer to table below $^{st}$	1.09" × 0.74"	27,6mm x 18,7mm	S	
CB9302	V, VC, VCE	Standard	NA	0.44" x 0.44"	11,2mm x 11,2mm	S	
CB9787	V, VC	Transverse	NA	0.44" × 0.44"	NA	S	

Cable-Tie Product image not to scale.

Basic Part Number	Material	Size	Length	Width
CB9459	PEEK	3	7.3"	.20"



Material

A = AluminumAA = Anodized Aluminum  $C = Carbon/Epoxy, 350^{\circ}F$ CR, CRA, CRM = CRES Passivated G = Glass/Epoxy, 250°F Cure E = Glass/Epoxy, 350°F Cure N = Nylon, Natural NB = Nylon, Black, Stabilized NH = Nylon, Heat Stabilized K = Glass-Filled PEKKP = Glass-Filled PEEK T = Titanium (baseplate) Tefzel (saddle) U, V, VB = Glass-Filled PEI (VB = Black) UC, VC, VCE = Carbon-Filled PEI (P) = Optional Primer Available

Lengths						
Code	Size	Code	Size			
3	0.187	15	0.937			
4	0.250	16	1.000			
5	0.312	17	1.062			
6	0.375	18	1.125			
7	0.437	20	1.250			
8	0.500	22	1.375			
9	0.562	24	1.500			
10	0.625	26	1.625			
11	0.687	28	1.750			
12	0.750	30	1.875			
13	0.812	32	2.000			
14	0.875					


Le Imperial	ngth Metric	Mounting Locations
Imperial	Metric	Locations
	1	
1.02	25,9	1
1.75	44,5	2
2.48	63,0	3
3.21	81,5	4
3.94	100,1	5
4.68	118,9	6
	1.75 2.48 3.21 3.94	1.75     44,5       2.48     63,0       3.21     81,5       3.94     100,1       4.68     118,9

Baseplate Style	<b>Fixture Type</b>
R = Round Base	S = Standard
T = Trimmed Base	l = Internal

PIONEERING > ADVANCED > SOLUTIONS



# Swivel Cable-Tie Mounts Product images not to scale.











0.01			
			-
			-

CB3019	CB4019	CB4020	CB4021	CB4521			
Basic Part Number	Baseplate Material	Mount Style	Saddle Material	Length	Baseplate Style & Size	Fixture Type	n= =
CB3019	A, AA, CR, CRM, T (P)	Standard	K, N, NB, NH, P, T, V, VC	NA	R = 1.25" Dia. T = 0.75" Width	S	
CB4019	C, E, G, U, UC, V, VC (P)	Standard	K, N, NB, NH, P, T, V, VC	NA	R = 1.25" Dia. T = 0.75" Width	S	
CB4020	C, E, G, U, UC, V, VC (P)	Right Angle	K, N, NB, NH, P, T, V, VC	6, 8, 12, 16, 24	R = 1.25" Dia. T = 0.75" Width	S	
CB4021	C, E, G, U, UC, V, VC (P)	Standoff	K, N, NB, NH, P, T, V, VC	8, 12, 16, 24, 32	1.38" x 0.62"	S	
CB4519	U, V, VC	Standard	K, N, NB, NH, P, T, V, VC	NA	R = 1.25″ Dia. T = 0.75″ Width	I	
CB4520	U, UC, V, VC (P)	Right Angle	K, N, NB, NH, P, T, V, VC	6, 8, 12, 16	R = 1.25" Dia. T = 0.75" Width	I	

K, N, NB, NH, P, T, V, VC

# Line Clamp Supports - Accessories to Studs & Standoffs Product images not to scale.

Standoff



CB4521



U, UC, V, VC (P)



8, 12, 16, 24, 32

1.38" x 0.62"

L

CB9188

Basic Part Number	Support Material	Number of Lines	Standoff Distance	Baseplate Size	Mount Method	Hole Diameter
CB9188	P, V, VC	Single	3, 4, 5, 6, 10, 12, 16	1.13" x 0.80"	Stud, Nut & Washer	0.204"
CB9212	P, V, VC	Double	3, 4, 5, 6, 10, 12, 16	1.62" x 0.80"	Stud, Nut & Washer	0.204"

#### **Material**

- A = Aluminum
- AA = Anodized Aluminum
- $C = Carbon/Epoxy, 350^{\circ}F$
- CR, CRA, CRM = CRES Passivated
- G = Glass/Epoxy, 250°F Cure
- E = Glass/Epoxy, 350°F Cure
- N = Nylon, Natural
- NB = Nylon, Black, Stabilized

- NH = Nylon, Heat Stabilized
- K = Glass-Filled PEKK
- P = Glass-Filled PEEK
- T = Titanium (baseplate)
  - Tefzel (saddle)
- U, V, VB = Glass-Filled PEI (VB = Black)
- UC, VC, VCE = Carbon-Filled PEI
- (P) = Optional Primer Available

#### **Fixture Type Baseplate Style**

- R = Round Base T = Trimmed Base
- S = Standard
- l = Internal

# Insulation Blanket Mounts Product images not to scale.







CB9208 & CB9210







CB9170 & CB9173

CB9174 & CB9206

CB9461

CB9650 & CB9651

Basic Part Number	Baseplate Material	Mount Style	Length	Baseplate Style & Size	Fixture Type
CB9170	V	Receptacle	5, 7, 12, 24	R = 0.75" Dia.	S
CB9173	V	Receptacle	7, 12, 24	R = 0.75" Dia.	I
CB9174	V	Retainer	6, 8	R = 1.25" Dia.	NA
CB9206	V	Receptacle	5, 8, 28	R = 1.25" Dia. T = 0.75" Width	S
CB9208	V	Retainer, Variable Grip	.5 to 4.00"	R = 1.25" Dia.	NA
CB9210	V	Receptacle	8, 28	R = 1.25" Dia. T = 0.75" Width	I
CB9461	С, Е	Thermally Isolated Stud	5, 6, 7, 8, 9, 10, 12, 14, 16, 18, 20, 22, 24, 26, 28, 30, 32	R = 1.25" Dia.	S
CB9650	CR, (R)	Insulated Retainer, External Thread	4, 6, 8, 10, 12, 14, 16, 18, 20, 22, 24	R = 1.25" Dia.	NA
CB9651	CR (R)	Insulated Retainer, Internal Thread	3, 4, 5, 6, 7, 8, 10, 12, 14, 16	R = 1.25" Dia.	NA
CB9653	CR, (R)	Insulated Retainer, Internal Thread	Cap Height 6, 7, 8	R = 1.25" Dia.	NA

# Nutplate Brackets Product images not to scale.











T = Trimmed Base

**Fixture Type** 

S = Standard I = Internal

Basic Part	Baseplate	Mount	Threa	ad Size Nut & Retainer		lenath		Fixture
Number	Material	Style	Imperial	Metric	Material		Style & Size	Туре
CB4022	C, E, G, U, UC, V, VC, (P)	Right Angle	08, 3	4M, 5M	CR	6, 8, 12, 16, 24	R = 1.25" Dia. T = 0.75" Width	S
CB4023	C, E, G, U, UC, V, VC, (P)	Standoff	08, 3	4M, 5M	CR	8, 12, 16, 24, 29, 32	1.38" x 0.62"	S
CB4522	U, UC, V, VC, (P)	Right Angle	08, 3	4M, 5M	CR	6, 8, 12, 16	R = 1.25" Dia. T = 0.75" Width	I
CB4523	U, UC, V, VC, (P)	Standoff	08, 3	4M, 5M	CR	8, 12, 16, 24, 32	1.38" x 0.63"	Ι

CLICK

# **PINCHMOUNT<sup>®</sup> Bonded Brackets** Product images not to scale.





CB4132

CB4233

Basic Part Number	Baseplate Material	Mount Style	Threa Imperial	d Size Metric	Nut & Retainer Material	Length	Grip	
CB4132	G	Double Nutplate Separation = 0.875"	08, 3	5M	CR	NA	0.03" - 0.28"	
CB4231	C, E, G, P, V	Nutplate	08, 3	NA	CR, CRS	NA	0.03" - 0.25"	
CB4233	E, G, P, V	Standoff Diameter = 0.50"	06, 08, 3	5M	Standoff: AA, CR, T	8, 9, 10, 11, 12, 13, 14, 15, 16, 18, 20, 22, 24, 32	0.03" - 0.20"	

# Clasp & Specialty Mounts Product images not to scale.





Mount

Style

**Right Angle Clasp** 

Standard Clasp



Length

6, 8, 12,

16, 24

NA

Size

0.562" Dia.



Baseplate

Style & Size

R = 1.25" Dia.

R = 1.25" Dia.

T = 0.75" Width

Baseplate

Style & Size

3.25" x 1.00"

R = 2.63" Dia.

R = 2.00" Dia.

**Hole Diameter** 

Options between

0.062"and 0.438"

T = 0.75" Width



CB9297

**Basic Part** 

Number

CB4097

CB9297

**Basic Part** 

Number

CB9532

**Basic Part** 

Number

CB9205

CB9788

CB9789

Material A = Aluminum CB9532

Description

Silicon Rubber Cable Clamp

Cushion / Use with CB9297

Baseplate

Material

C, E, G, V,

A, AA, CR,

CRM, T(P)

Baseplate

Material

CRM, CRA (P)

V, VB (P)

CRM (P)

VC(P)

CB9205 Saddle

Material

N, V

N, V

**Fixture** 

Type

S

S

**Fixture** 

Туре

S, I

I

L

Lengths					
Code	Size	Code	Size		
3	0.187	15	0.937		
4	0.250	16	1.000		
5	0.312	17	1.062		
6	0.375	18	1.125		
7	0.437	20	1.250		
8	0.500	22	1.375		
9	0.562	24	1.500		
10	0.625	26	1.625		
11	0.687	28	1.750		
12	0.750	30	1.875		
13	0.812	32	2.000		
14	0.875				

<b>Baseplate Style</b>	<b>Fixture Type</b>
R = Round Base	S = Standard
T = Trimmed Base	l = Internal

AA = Anodized Aluminum

- C = Carbon/Epoxy, 350°F
- CR, CRA, CRM = CRES Passivated
- G = Glass/Epoxy, 250°F Cure
- E = Glass/Epoxy, 350°F Cure
- N = Nylon, Natural

NB = Nylon, Black, Stabilized NH = Nylon, Heat Stabilized

**Mount Style** 

Webbing Strap Loop

Flush Tie-Down Ring

Fixed Tie-Down Ring

- K = Glass-Filled PEKK
- P = Glass-Filled PEEK
- T = Titanium (baseplate) Tefzel (saddle)

U, V, VB = Glass-Filled PEI (VB = Black)UC, VC, VCE = Carbon-Filled PEI (P) = Optional Primer Available


(R) = Optional Ribbed Surface



# **ACRES<sup>®</sup> SLEEVES**

# Prevent and repair oversize hole conditions, economically.





# **ACRES SLEEVES**

Click Bond ACRES<sup>®</sup> sleeves offer an economical solution for delivering enhanced structural fatigue life and engineered repairs. Their deep-drawn method of manufacture delivers unmatched performance and precision.

These thin-wall, deep-drawn stainless steel sleeves are designed to prevent oversize hole conditions resulting from corrosion, manufacturing error, or in-service fatigue and address them when they occur.

In contrast to traditional repair methods, installation of our bonded repair sleeves return damaged holes to nominal diameter. Alternatively, BOLTMOD sleeves modify the a nominal bolt or pin to first or second oversize diameter. In either case, the requirement for costly and long lead oversize fasteners is eliminated

In new structural composite skins and covers, our sleeves offer protection from moisture intrusion, hole wear, and damage from repeated fastener insertions.

The proprietary Click Bond installation fixture accurately controls the installed depth of the sleeve during adhesive cure, ensuring a flush head condition for subsequent installation of a countersunk bolt.

Various fit configurations for structural pins and panel fasteners of all standard head geometries are available.

# APPLICATIONS

- Oversize Hole Correction
- Hole Protection
- Corrosion Repair
- Aluminum Structures
- Skin Panels
- Composite Structures
- Structural Components
- Access Panels
- Fairings
- Doors
- Honeycomb Panels
- Thermal Insulation Blankets

# **ACRES Sleeves**



Click Bond ACRES sleeves are designed to address a variety of needs in both manufacturing and repair scenarios. These products are divided into two basic categories, PANDOR<sup>®</sup> and BOLTMOD<sup>®</sup>, each satisfying the requirements of a particular sleeve application.

# **Features**

- Eliminates costly, long lead-time, oversize fasteners
- Prolongs the life of structural composite panels
- Repairs damage from structural corrosion and misdrilled holes
- Compatible with protruding head, 100 degree, and 130 degree fastener heads
- A-286 stainless steel construction for longevity and corrosion prevention
- Depth control installation fixture ensures fastener head flushness in countersunk holes

# **PANDOR**®

PANDOR sleeves protect holes in panels, doors, covers, and skins, preventing hole damage from fastener insertion, in-service wear, or environmental intrusion. Clearance fit to nominal diameter fasteners.



# **BOLTMOD®**

BOLTMOD sleeves, named for their ability to modify bolts and pins, permit the creation of a first-oversize or second-oversize fastener at greatly reduced cost. Interference fit to nominal diameter fasteners.

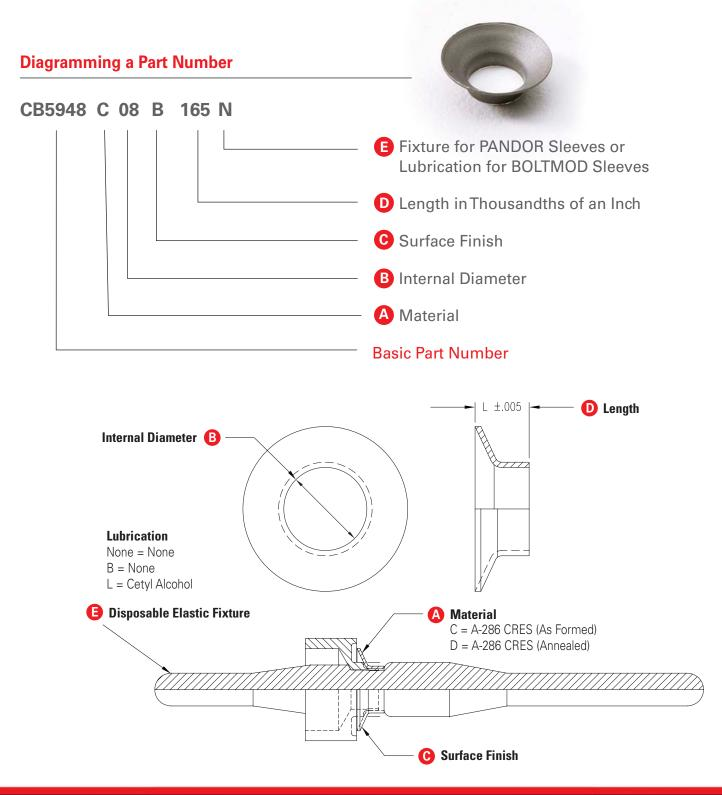






# How Our Part Numbers Work

This product guide lists the basic part numbers (for example, CB5948). The full part number is specified by adding further details to the basic part number, such as material and fastener diameter codes. A sample part number is illustrated here as an example. A representative of Click Bond Sales will help you determine the right part number for your application.





# How Our Part Tables Work

CB5948	08	В	N	
Basic Part Number	Internal Diameter	Surface Finish	Fixture Type	Head Style
CB5948	55, 06, 08, 10, 12	– , B, P, AC	None, E, N	130° Flush, Second Oversize

# **Internal Diameters**

Imperial I	nternal Diameters	Metric Int	ternal Diameters
Code	Size	Code	Size
05	0.1562	04	4,0
55	0.1640	05	5,0
06	0.1900	06	6,0
08	0.2500	08	8,0
10	0.3125	10	10,0
12	0.3750	12	12,0
14	0.4375		1
16	0.5000		

# Surface Finishes & Fixture Types

– , N = None B = Powder Blast C = CAD Plate	None = Gage, Elastic & Retainer E = Elastic & Retainer
C = CAD Plate	NL NL Tinture
	N = No Fixture
P = Epoxy Primer	
AC = Aluminum Coat	



# **ACRES Sleeves**

# PANDOR<sup>®</sup> Clearance Fit Sleeves Product images not to scale.













CB5906	CB5907	CB5908	CB 5946 CB	CB5947 CB5948
Basic Part Number	Internal Diameter	Surface Finish	Fixture Type	Head Style
CB5906	55, 06, 08, 10, 12	– , B, C, P, AC	None, E, N	100° Flush Tension
CB5907	55, 06, 08, 10, 12	— , B, C, P	Ε, Ν	Protruding
CB5908	55, 06, 08, 10, 12	— , B, P, AC	None, E, N	130° Flush
CB5946	55, 06, 08, 10, 12	– , B, C, P, AC	None, E, N	100° Flush Tension, Second Oversize
CB5947	55, 06, 08, 10, 12	— , B, C, P	E, N	Protruding, Second Oversize
CB5948	55, 06, 08, 10, 12	– , B, P, AC	None, E, N	130° Flush, Second Oversize

Imperial Ir	iternal Diameters	Metric Int	ternal Diameters
Code	Size	Code	Size
05	0.1562	04	4,0
55	0.1640	05	5,0
06	0.1900	06	6,0
08	0.2500	08	8,0
10	0.3125	10	10,0
12	0.3750	12	12,0
14	0.4375		
16	0.5000		

# Surface Finish

-, N = NoneB = Powder Blast C = CAD Plate P = Epoxy Primer AC = Aluminum Coat

#### **Fixture Type**

None = Gage, Elastic & Retainer E = Elastic & Retainer N = No Fixture



#### **ACRES Sleeves** 24

# PIONEERING > ADVANCED > SOLUTIONS

# **ACRES Sleeves**

# CLICK Bond

# BOLTMOD® Interference Fit Sleeves Product images not to scale.



JK5501 & JK5541





JK5506







JK5507



JK5701 & JK5702





JK5706



JK5542

JK5546

JK5547

JK5721

Basic Part Number	Internal Diameter	Surface Finish	Head Style
JK5501	05, 55, 06, 08, 10, 12	N, C	Protruding Shear, First Oversize Diameter
JK5502	05, 55, 06, 08, 10, 12, 14, 16	N, C	100° Flush Shear, First Oversize Diameter
JK5506	05, 55, 06, 08, 10, 12, 14, 16	N, C	100° Flush Tension, First Oversize Diameter
JK5507	05, 55, 06, 08, 10, 12, 14, 16	N, C	Protruding Tension, First Oversize Diameter
JK5541	06, 08, 10, 12	N, C	Protruding Shear, Second Oversize Diameter
JK5542	06, 08, 10, 12, 14, 16	N, C	100° Flush Shear, Second Oversize Diameter
JK5546	06, 08, 10, 12, 14, 16	N, C	100° Flush Tension, Second Oversize Diameter
JK5547	06, 08, 10, 12	N, C	Protruding Tension, Second Oversize Diameter
JK5701	04, 05, 06, 08, 10, 12	N, AC	Protruding, Metric, First Oversize Diameter
JK5702	04, 05, 06, 08, 10, 12	N, AC	100° Flush Shear, Metric, First Oversize Diameter
JK5706	04, 05, 06, 08, 10, 12	N, AC	100° Flush Tension, Metric, First Oversize Diameter
JK5721	04, 05, 06, 08, 10, 12	N, AC	Protruding, Second Oversize Diameter, Metric
JK5722	05, 06, 08, 10, 12	N, AC	100° Flush Shear, Second Oversize Diameter, Metric
JK5726	04, 05, 06, 08, 10, 12	N, AC	100° Flush Tension, Second Oversize Diameter, Metric

# BUSHINGS

# Unlocking the potential of modern lightweight structural materials.





# BUSHINGS

Click Bond adhesive-bonded bushings enable construction using lightweight structures manufactured from composite sandwich structures with crush-sensitive or low strength core materials such as honeycomb or foam. They provide localized reinforcement and strongpoints for threaded attachment.

Bushings also enhance the performance of thin metallic structure, providing localized reinforcement without welding. Additionally, they replace potted inserts, simplifying installation, reducing weight, and delivering installed cost savings.

Click Bond bushings are offered in several configurations including locking, non-locking, blind, through-hole, countersunk, 1-piece, 2-piece, and threaded varieties. A range of flange diameters and grip lengths are available as are both Imperial and metric thread sizes.

The accompanying disposable installation fixtures offer rapid, consistent installation as well as continuous clamping of the joint during cure, ensuring a strong bond. Internal elastic fixtures are available with select bushings for reduced footprint applications.

# APPLICATIONS

#### **Reinforced Attachment of:**

- Sandwich Panel Structures
- Floorboards
- Fairings & Shrouds
- Access Panels
- Hinges & Latches
- Brackets & Clips
- Systems Components



# **Bushings**



Click Bond adhesive-bonded bushings improve the process of assembling and securing secondary components to structures manufactured from materials requiring local reinforcement, such as composite sandwich panels used in lightweight interiors. These products eliminate the invasive preparation processes and weight gain traditionally associated with potted inserts while preventing ingress of water to composite panel core materials.

# **Features**

- Installation fixture delivers optimal bond strength and repeatable, reliable installations
- Eliminates need for panel undercutting and potting, reducing weight and labor
- Provides localized tensile, shear, and compression strength to sandwich structures
- Prevents moisture incursion to through panel sandwich panel core material

# Improves longevity of attachment points in low strength or soft materials

- Available in stainless steel, aluminum, titanium, and composite materials
- Imperial and metric threadforms in diameters 04-40 to 1/2-20 and from M3 to M10
- Blind, through-hole, and locking thread variants available

# **Threaded Bushings**

Threaded, blind thread, locking thread, and spacer bushings enable localized reinforcement and attachment to panel structure.

# **Through-Hole Bushings**

Through-hole spacer bushings provide localized compressional reinforcement of panel structure. Countersunk versions permit flush screw attachment.

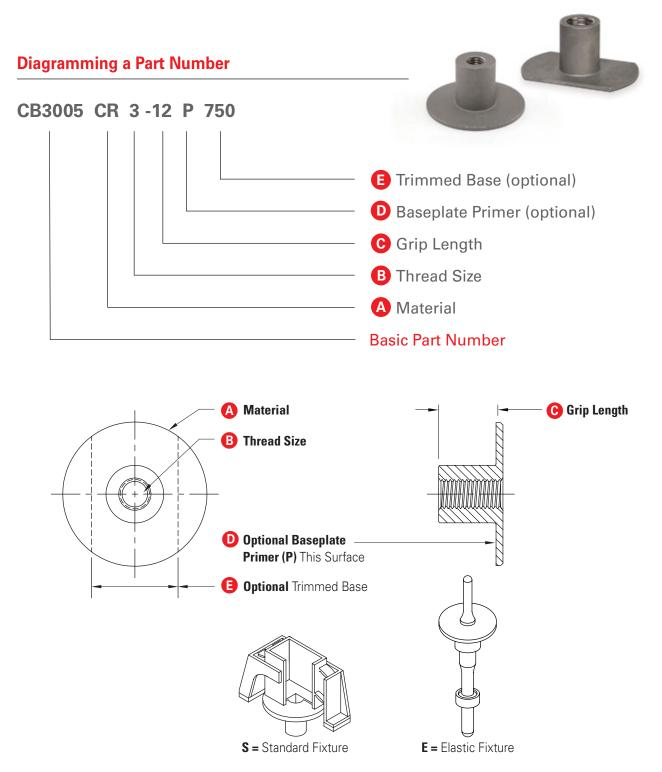






# How Our Part Numbers Work

This product guide lists the basic part numbers (for example, CB3005). The full part number is specified by adding further details, such as material and thread codes, to the basic part number. A sample part number is illustrated here as an example. A representative of Click Bond Sales will help you determine the right part number for your application.





## How Our Part Tables Work

CB3005	CR	3		12				
Basic Part	Material Thread Size		Grip Length		Baseplate	Fixture		
Number	ושומנכוומו	Imperial	Metric	Imperial	Metric	Imperial	Metric	Туре
CB3005	A+, CR, CRA, CRM (P)	08, 3, 4, 5, 6, 324, 420, 518, 616	5M, 6M, 8M, 8MC	4, 6, 8, 10, 12, 14, 16, 18, 20, 22, 24	10M, 12M, 15M, 20M, 25M	R = 1.25" Dia. T = 0.75" Width	R = 31,8mm Dia. T = 19,1mm	S

### **Material Options**

A = Aluminum

- CV = Invar
- A+, AA = Anodized Aluminum
- AC = Aluminum with Chemical Conversion Coating

T = Titanium V = Glass-Filled PEI

- (P) = Optional Primer Available
- CR, CRA, CRM = CRES Passivated

### **Thread Sizes and Grip Lengths**

Fine Thread Sizes						
	Imperial	Metric				
Code	Size	Code	Size			
04	.1120-40	3M	MJ3 x 0,5			
06	.1380-32	4M	MJ4 x 0,7			
08	.1640-32	5M	MJ5 x 0,8			
3	.1900-32	6M	MJ6 x 1,0			
4	.2500-28	8M	MJ8 x 1,25 or 1,0			
5	.3125-24	10M	M10 x 1,5			
6	.3750-24					

Coarse Thread Sizes						
	Imperial		Metric			
Code	Size	Code	Size			
324	.1900-24	8MC	M8 x 1,25			
420	.2500-20					
518	.3125-18					
616	.3750-16					



**Baseplate Styles** 

	Grip Lengths							
	Imperial		Metric					
Code	Size	Code	Size					
04	.250	10M	10					
06	.375	12M	12					
08	.500	15M	15					
10	.625	20M	20					
12	.750	25M	25					
14	.875							
16	1.000							
18	1.125							
20	1.250							
22	1.375							
24	1.500							

NOTE: Custom grip lengths available upon request.

# Bushings

#### Threaded Bushings Product images not to scale.



CB3005







CB5006

CB9101



CB9060



CB9061



CB9084

CB9085

CB9112

Basic Part	Material	Threa	d Size	Grip Length		Baseplate Style & Size		Fixture
Number	IVIALGIIAI	Imperial	Metric	Imperial	Metric	Imperial	Metric	Туре
CB3005	A+, CR, CRA, CRM (P)	08, 3, 4, 5, 6, 324, 420, 518, 616	5M, 6M, 8M, 8MC	4, 6, 8, 10, 12, 14, 16, 18, 20, 22, 24	10M, 12M, 15M, 20M, 25M	R = 1.25" Dia. T = 0.75" Width	R = 31,8mm Dia. T = 19,1mm	S
CB5005	A+, CR, CRA, CRM, T (P)	04, 06, 08, 3, 4, 324, 420	3M, 4M, 5M	*0.060" to 0.180" Min.	3M Min.	*R = 0.50" to 1.0" Dia.	*R = 15,9mm to 19,1mm	S
CB5006	A+, CR, CRA, CRM, T (P)	06, 08, 3, 4, 324, 420	3M, 4M, 5M	*0.100" to 0.180" Min.	3M Min.	*R = 0.62" to 1.00" Dia.	*R = 15,9mm to 19,1mm	E
CB9060	A, AA, CR, CRA, T	3, 4, 5, 324, 420, 518	NA	8, 10, 12, 14, 16	NA	R = 1.25" Dia. T = 0.75" Width	NA	S
CB9061	A, AA, CR, T	06, 08, 3, 4, 5, 6, 324, 420	5M, 6M, 8M, 10M	*0.450" to 0.625" Min.	*13,0mm to 18,5mm Min.	*R = 0.62" to 1.25" Dia. T = 0.75" Width	*R = 22,1mm to 31,8mm T= 19,1mm	E
CB9084	A+, CR, CRA (P)	3, 4, 5, 420, 518	5M, 6M, 8M	6, 8, 10, 12, 14, 16	10M, 12M, 15M, 20M, 25M	R = 1.25" Dia. T = 0.75" Width	R = 31,8mm T = 19,1mm	S
CB9085	A+, CR, CRA	08, 3	NA	*0.130" or 0.155" Min.	NA	R = 0.62" Dia.	NA	S, E
CB9101	CR (P)	08, 3, 324	NA	8, 10, 12, 14, 16	NA	R = 0.62" Dia.	NA	S
CB9112	A+, CR, CRA	06, 08, 3	NA	*0.105 to 0.155 Min.	NA	R = 0.62" Dia.	NA	E

\*Grip Length Minimum & Baseplate Size vary based on Thread Size

**Bushings** 



Through-Hole Bushings Product images not to scale.









CB5007	CB9029	CB9077	CB9077 CB9122				
Basic Part Number	Material	Fastener /	Hole Size	Baseplate	Baseplate Style & Size		
	Material	Imperial	Metric	Imperial	Metric	Туре	
CB5007	A+, CR, CRA, CRM, T (P)	0.1410" to 0.2570"	3,1 to 10,1	*R = 0.62" to 1.00" Dia.	*R = 16,0mm to 38,0mm Dia.	Е	
CB9029	A, AA, AC, CR, CV, T, V	0.145" to 0.390"	3,3 to 10,3	*R = 0.62" to 1.25" Dia.	*R =15,8mm to 31,8mm Dia.	Е	
CB9077	A, AA, CR	0.145" to 0.390"	NA	*R = 0.62" to 1.25" Dia.	NA	E	
CB9122	A, AA, CR, CRA	0.170"	NA	R = 0.75" Dia.		E	

\*Baseplate Size varies based on Fastener / Hole Size

Fine Thread Sizes						
	Imperial	Metric				
Code	Size	Code	Size			
04	.1120-40	3M	MJ3 x 0,5			
06	.1380-32	4M	MJ4 x 0,7			
08	.1640-32	5M	MJ5 x 0,8			
3	.1900-32	6M	MJ6 x 1,0			
4	.2500-28	8M	MJ8 x 1,25 or 1,0			
5	.3125-24	10M	M10 x 1,5			
6	.3750-24					

Coarse Thread Sizes						
	Imperial		Metric			
Code	Size	Code	Size			
324	.1900-24	8MC	M8 x 1,25			
420	.2500-20					
518	.3125-18					
616	.3750-16					

	Grip Lengths						
	Imperial	Metric					
Code	Size	Code	Size				
04	.250	10M	10				
06	.375	12M	12				
08	.500	15M	15				
10	.625	20M	20				
12	.750	25M	25				
14	.875						
16	1.000						
18	1.125						
20	1.250						
22	1.375						
24	1.500						

NOTE: Custom grip lengths available upon request.

#### Material

- A = Aluminum
- A+, AA = Anodized Aluminum
- AC = Aluminum with Chemical
- Conversion Coating
- CR, CRA, CRM = CRES Passivated
- CV = Invar
- T = Titanium
- V = Glass-Filled PEI
- (P) = Optional Primer Available

Baseplate	Style
-----------	-------

- R = Round Base
- T = Trimmed Base


#### **Fixture Type**

- S = Standard
- $\mathsf{E} = \mathsf{E}\mathsf{lastic}$

# **CLICK PATCH®**

# A rapid repair solution for leaking fasteners and light damage.





**CLICK PATCH** 

Click Patch<sup>®</sup> adhesive-bonded patches offer economical, rapid repair of leaking fasteners in wet wing aircraft, skin punctures, and other light damage.

Our patches can be applied directly over an active, running leak without the requirement for defueling and are available in metallic and composite materials for optimal compatibility with a variety of common substrates.

Each patch consists of a thin, high-strength disk carried in a disposable installation fixture. The fixture allows for accurate placement of the patch and application of consistent clamping of the joint during adhesive cure, ensuring optimal bond strength.

The Click Patch is an FAA-approved standard repair appearing in the service manuals for a variety of commercial and military aircraft and supports operators worldwide with a reliable solution delivering increased dispatch rates and reduced aircraft downtime.

#### APPLICATIONS

Repair of:

- Wet Wing Leaks
- Fluid Tanks
- Pressure Vessels
- Corrosion
- Punctures
- Battle Damage
- Heel Strike



## **Click Patch**



Click Patch® adhesive-bonded patches are designed to repair leaking fasteners as well as other light, non-structural damage. Each is supplied with a disposable fixture to facilitate proper installation.

## **Features**

- Rapid repair of leaking fasteners and light battle damage
- Eliminates need to defuel aircraft
- Standard OEM and military service manual repair with 30-year service history

## **CLICK PATCH®**

Small, large and extra large sizes available from 0.62" to 2.00" diameter, flat and domed variants.

### Proprietary installation fixture enables installation of patch without tools

Patches available in aluminum, stainless steel, titanium, rubber, glass/epoxy, and carbon/epoxy composites



#### Flat & Domed Patches Product images not to scale.









CP62 Flat

CP200 Flat

Basic Part Number	Style	Diameter	Dome Height & Diameter	Thickness*	Material & Finish
CP62	Flat	0.62"	NA	0.005" to 0.030"	A1A1, G1, R1, CR1, T1, C1
CP125	Flat	1.25"	NA	0.005" to 0.020"	A1A1, G1, R1, CR1, T1, C1
CP125	Domed	1.25"	0.375" x 0.48" or 0.625" x 0.63"	0.005"	A2A1
CP200	Flat	2.00"	NA	0.032" to 0.090"	A, AA, CR, T, G, C, CRM

#### **Material & Finish Options**

A = AluminumA1A1, A2A1, AA = Anodized Aluminum C, C1 = Carbon/EpoxyCR, CR1 = CRES Passivated CRM = 316 CRES

G, G1 = Glass/Epoxy R1 = Nylon Reinforced Rubber T, T1 = Titanium

\*Thickness varies based on material.



# LoMas<sup>™</sup> SCREWS

# The next revolution in light. LoMas screws offer up to 50% weight savings.





With the LoMas<sup>™</sup> screw, Click Bond launches a revolutionary new family of lightweight threaded fastener designs focused on delivering weight reduction, initially in non-structural applications such as systems routing and interior component installations.

The key to our LoMas screw product is its hollow shank. This "low mass" construction is accomplished through a proprietary deep-draw manufacturing process that delivers excellent material utilization and unparalleled strength-to-weight properties.

The LoMas screw includes a captive washer that reduces part count and minimizes the risk of Foreign Object Damage (FOD). Fewer parts also mean reduced labor costs and streamlined assembly.

This A-286 stainless steel screw with captive washer is up to 50% lighter than steel alternatives and as much as 20% lighter than those using a screw manufactured of titanium.

Another key feature of the LoMas screw is its dual-drive design, with both an internal NAS1800 compatible recess and a wrenchable external hex head. Additional product configurations with alternate drive options are currently under development. No special tools or practices are required for installation; standard installation torgues can be employed.

LoMas screws are currently available in 3/16" diameter with a 10-32 thread and in 15 lengths from 0.25" to 2.00", with a variety of finishes. Other Imperial and metric sizes and configurations will soon follow, further expanding the range of LoMas applications.

#### APPLICATIONS

#### Attachment of:

- Brackets & Clamps
- Wiring
- Cables
- Instrument Panels
- Satellite Components
- Electronics Racks
- Interiors Components
- Access Covers
- Fairings
- Sensors
- Lighting
- Tubing & Hoses
- Cameras
- Audio / Visual Equipment



## PIONEERING > ADVANCED > SOLUTIONS

## LoMas Screws



Click Bond's LoMas screw is the first member of a new family of lightweight threaded fasteners, offering the greatest strength to weight properties available today. The LoMas fastener products are designed for interchangeability with standard hardware and tools, economically delivering the benefits of lightweighting to both new design and retrofit applications.

## **Features**

- Up to 50% weight savings versus stainless steel alternatives
- As much as 20% less weight than comparable titanium fasteners
- Captive washer design reduces part count and Foreign Object Debris (FOD)
- Deep drawn manufacture for optimal strength-to-weight properties
- Interchangeability with standard fasteners enables straightforward retrofits
- Available in 15 lengths with a variety of finishes

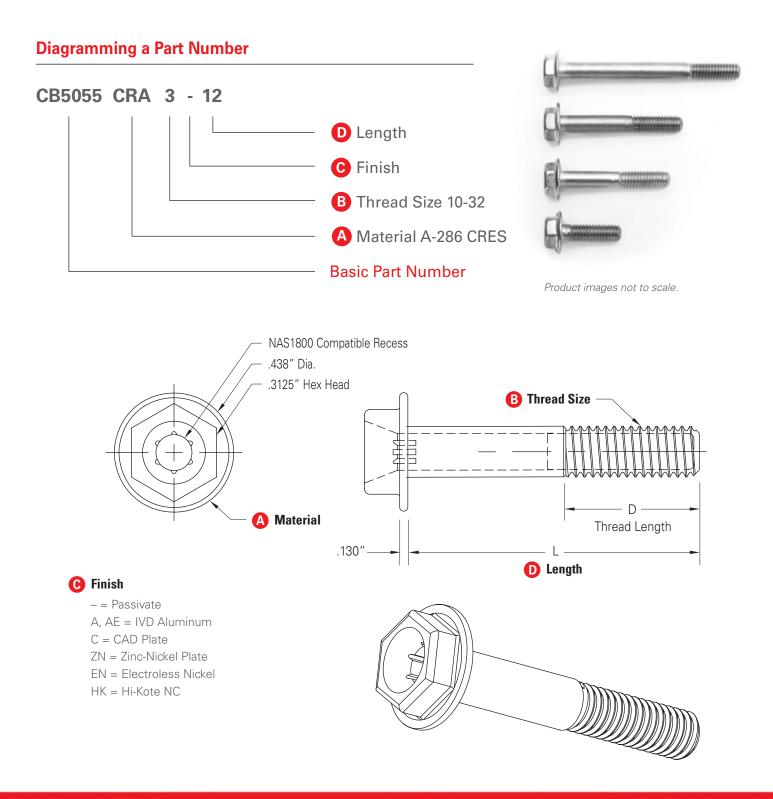
inorgine oo						
Click Bond Part Number	Length	LoMas Screw with Stainless Washer Assembled	Solid Steel Screw with .016 Stainless Steel Washer	LoMas Screw % Lighter Than Steel with Washer	Solid Titanium Screw with .016 Stainless Steel Washer	LoMas Screw % Lighter Than Titanium with Washer
Units	Inches	Grams (g)	Grams (g)	Percentage	Grams (g)	Percentage
CB5055CRA3-4	0.250	1.21	2.00	39%	1.56	22%
CB5055CRA3-6	0.375	1.37	2.39	43%	1.73	21%
CB5055CRA3-8	0.500	1.57	2.79	44%	1.90	17%
CB5055CRA3-10	0.625	1.72	3.15	45%	2.07	17%
CB5055CRA3-12	0.750	1.90	3.55	46%	2.24	15%
CB5055CRA3-14	0.875	2.08	3.87	46%	2.40	13%
CB5055CRA3-16	1.000	2.26	4.23	47%	2.57	12%
CB5055CRA3-18	1.125	2.44	4.59	47%	2.74	11%
CB5055CRA3-20	1.250	2.62	5.02	48%	2.91	10%
CB5055CRA3-22	1.375	2.80	5.42	48%	3.08	9%
CB5055CRA3-24	1.500	2.98	5.82	49%	3.24	8%
CB5055CRA3-26	1.625	3.16	6.21	49%	3.41	7%
CB5055CRA3-28	1.750	3.34	6.61	49%	3.58	7%
CB5055CRA3-30	1.875	3.52	7.01	50%	3.75	6%
CB5055CRA3-32	2.000	3.69	7.41	50%	3.91	6%

## Weight Comparison

# LoMas Screws

## How Our Part Numbers Work

The basic part number for the initial LoMas screw is CB5055. The full part number is specified by adding further details to the basic part number, such as material and thread codes. A sample part number is illustrated here as an example. A representative of Click Bond Sales will help you determine the right part number for your application.



## PIONEERING > ADVANCED > SOLUTIONS



## **Length Options**

						Lengt	<b>hs</b> (in sixt	teenths of	an inch)						
Code	4	6	8	10	12	14	16	18	20	22	24	26	28	30	32
L	.250	.375	.500	.625	.750	.875	1.000	1.125	1.250	1.375	1.500	1.625	1.750	1.875	2.00
D	.250	.375						.500							

### **Performance Ratings**

	Tensile Allowables (MIL-HDBK-5 Ranked Analysis)					
	Ultimate	Strength	Yield S Johnson's	t <b>rength</b> 2/3 Method		
	Lbf	kN	Lbf	kN		
A-BASIS	1100	4.9	525	2.3		
<b>B-BASIS</b>	1165	5.2	560	2.5		

	Tensile Strength (NASM1312-8)				
	Ultimate	Strength	Yield S Johnson's	trength 2/3 Method	
	Lbf	kN	Lbf	kN	
Average	1258	5.6	685	3.0	

	Shear Allowables (M	IL-HDBK-5 Ranked Analysis)
	Ultin	nate
	Lbf	kN
A-BASIS	1050	4.7
<b>B-BASIS</b>	1075	4.8

	Single Shear Stre	ength (NASM1312-20)
	Ultimate	Strength
	Lbf	kN
Average	1188	5.3

Installation torque allowable of 4.2Nm (37.2 in-lbf)

# Global Reach. Personal Touch.



## PIONEERING > ADVANCED > SOLUTIONS

# Worldwide Locations



CLICK Click Bond, Ltd. Saltney, Wales, UK BOND. Subsidiary-Production Facility

> A current directory of global support and authorized distribution is available at www.clickbond.com.

# ADHESIVES

Structural adhesives that excel in the most challenging environments.





Click Bond's total solution approach to adhesive-bonded fastening takes our product line beyond the hardware. We continually research emerging adhesive technologies and partner with industry-leading chemical manufacturers to provide an assortment of industry-leading acrylic and epoxy structural adhesives, as well as polysulfide sealants.

Each is tailored for its suitability for high strength adhesive-bonded fastener installation to metallic, composite, and thermoplastic substrates. These materials are particularly selected for their durability under exposure to a wide range of demanding environments including heat and cold, high humidity, and immersion in fuels and fluids.

Our adhesives are qualified to multiple aerospace OEM specifications and are packaged in convenient twin-pack cartridges that minimize errors in component ratio and mix consistency. A complementary range of dispensers, ratio slides, and disposable static mixing tips are available to facilitate adhesive application.

All Click Bond adhesive-bonded fasteners include an installation fixture that allows accurate positioning and clamps the fastener under positive pressure while the adhesive cures, optimizing bond strength and consistency of results.





Click Bond packages a selection of leading structural adhesives in convenient twin-pack cartridges. This packaging method, incorporating the use of a disposable static mixing tip, simplifies adhesive preparation and dispensing while eliminating component ratio errors and inconsistency associated with manual measurement and mixing.

## Features

- Resealable cartridges reduce adhesive waste
- Static mixing tips ensure consistent and thorough component blending
- Dispensing tools and slides available for various component ratios
- Industry standard adhesives from Hysol, Lord, and 3M available

## **Adhesive Products**

Structural adhesives are available to address high temperature, fuel and fluid immersion, high shock, and low outgas requirements. A representative of Click Bond Sales will help you determine the right adhesive for your application.

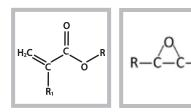
## **Adhesive Cartridges & Kits**

All our structural adhesives are available in convenient twin-pack cartridges. A wide range of kits are also available that include adhesive packets, fasteners, and all required surface prep materials, suitable for repair or field installations.

## Adhesive Dispensers & Accessories

A range of dispensing equipment, designed for use with twin-pack cartridges, is available. Using this dispensing method in conjunction with static mixing tips simplifies adhesive preparation, while eliminating component ratio errors associated with hand mixing.

- Convenient 40 or 50 ml cartridges for production
- Adhesive available in small packets in kits, convenient for repair and small jobs
- Kits with Click Bond fasteners and adhesives available



<u>-</u>{ R-<u>S</u><sub>x</sub>-}<sub>n</sub>−



-R'



#### **Adhesive Products**

Part Number	Adhesive Type	Features	Working Time	Handling Strength	
CB200	Acrylic Structural Adhesive	<ul> <li>Bonds a wide variety of metals, engineering plastics, and composites</li> <li>Cures quickly at room temperature.</li> <li>Bonds irregular shapes and inaccessible surfaces</li> <li>Excellent environmental and chemical resistance</li> <li>Water resistant</li> </ul>	5 min	30 min	
CB250	Acrylic Structural Adhesive	<ul> <li>Bonds ABS, PVC, acrylic, styrene, metals, wood, and ceramics</li> <li>High shear, peel, and impact strength</li> <li>Cures quickly at room temperature</li> <li>Bonds gaps from 0.003 - 0.125 inches</li> <li>Excellent environmental resistance</li> </ul>	5 min	30 min	
CB300	Epoxy Structural Adhesive	<ul> <li>Bonds to most substrates including metal, wood, concrete, ceramics and many plastics</li> <li>Recommended for fast patching, fixturing, and other repairs requiring quick handling strength</li> <li>Excellent fast-setting general purpose adhesive</li> </ul>	3 min	15 - 30 min	
CB301	Epoxy Structural Adhesive	<ul><li>Bonds a wide variety of metals</li><li>Good peel and shear strength</li></ul>	5 min	24 hrs	
CB309	Epoxy Structural Adhesive	<ul> <li>Bonds metals, FRP, wood, rubber, and other materials</li> <li>Excellent environmental and chemical resistance</li> <li>Ideal for gap filling and use on vertical surfaces</li> </ul>	90 - 120min	8 - 16 hrs	
CB359	Epoxy Structural Adhesive	<ul> <li>Bonds a wide variety of metals, thermoplastics, wood, concrete and composites</li> <li>High peel, tensile, and lap shear strength</li> <li>Low outgassing</li> <li>Excellent resistance to water, salt spray, and organic fluids</li> </ul>	60 min	24 hrs	
CB394	High Temperature Epoxy Structural Adhesive	<ul> <li>Bonds metals, many thermoplastics, and thermoset composites</li> <li>Excellent strength to 350°F / 177°C and higher</li> <li>Low outgassing</li> <li>Ideal for potting, filling, and liquid shim applications</li> </ul>	90 min	24 hrs	
CB420 CB420E*	Acrylic Structural Adhesive	<ul> <li>Bonds ABS, acrylics, aluminum, FRP, PVC, carbon steel, and stainless steel</li> <li>Cures quickly at room temperature</li> <li>High strength, excellent fatigue endurance, outstanding impact resistance, and superior toughness</li> <li>Excellent environmental and chemical resistance</li> </ul>	4 - 6 min	15 - 18 min	
CB440	Polysulfide Sealant	<ul> <li>Designed for fillet sealing of fuel tanks and other sealing applications</li> <li>Maintains excellent elastomeric properties after prolonged exposure to both jet fuel and aviation gas</li> <li>Excellent flexibility for high-shock environments</li> <li>Cures at room temperature</li> <li>Excellent resistance to water, salt water, alcohols, petroleum-base and synthetic lubricating oils, and petroleum-base hydraulic fluids</li> </ul>	30 min	10 hrs	

\* REACH compliant version developed for European market.

Note: All times measured at 75°F (24°C) and are significantly affected by temperature. Refer to adhesive data sheet for more details.

		Stre	ngth	Service
F	ull Cure	Shear (ASTM D1002)	Peel (ASTM D1876)	Temp Range
	24 hrs	4400 psi (30.3 MPa)	21 pli (3.7 kN/m)	-67°F - 250°F (-55°C - 121°C)
	24 hrs	3500 psi (24.1 MPa)	37 pli (6.5 kN/m)	-67°F - 250°F (-55°C - 121°C)
	60 min	3000 psi (20.7 MPa)	1.8 pli (0.3 kN/m)	-40°F - 180°F (-40°C - 82°C)
	7 days	4500 psi (31.0 MPa)	50 pli (8.8 kN/m)	-67°F - 250°F (-55°C - 121°C)
2	24 - 48 hrs	1550 psi (10.7 MPa)	2.2 pli (0.4 kN/m)	-30°F - 250°F (-34°C - 121°C)
	5 - 7 days or 1 hr at 80°F (82°C)	4500 psi (31.0 MPa)	60 pli (10.5 kN/m)	-67°F - 200°F (-55°C to 93°C)
	3 - 5 days or 1 hr at 50°F (65°C)	4200 psi (30.0 MPa)	5 pli (0.9 kN/m)	-67°F - 350°F
	24 hrs	3050 psi (21.0 MPa)	28 pli (4.9 kN/m)	-40°F - 250°F (-40°C - 121°C)
	30 hrs	N/A	25 pli (4.4 kN/m)	-65°F - 250°F (-54°C - 121°C), with intermittent excursions up to 275°F (135°C)



## Easy Dispenser Assembly



Insert Slide



Insert Cartridge



Remove End Cap and Check



Attach Mixing Tip and Check

## **Adhesive Cartridges & Kits**

Part Number	Adhesive Type	
CB91	CB200 3.5g Acrylic Adhesive Kit	
CB92	CB200 3.5g Acrylic Adhesive Kit with Surface Prep Materials	
CB93	CB300 4.0g Epoxy Adhesive Kit	
CB94	CB300 4.0g Epoxy Adhesive Kit with Surface Prep Materials	
CB95	CB200 40ml Acrylic Adhesive Cartridge with Mixing Tip	
CB96	CB440 5.0g Sealant Kit with Surface Prep Materials	
CB97	CB301 50ml Epoxy Adhesive Cartridge with Mixing Tip	
CB98	CB200 40ml Acrylic Adhesive Cartridge with Mixing Tips and Surface Prep Materials	
CB200-40	CB200 40ml Acrylic Adhesive Cartridge	
CB250-50	CB250 50ml Acrylic Adhesive Cartridge	
CB301-50	CB301 50ml Epoxy Adhesive Cartridge	
CB309-50	CB309 50ml Epoxy Adhesive Cartridge	
CB359-50	CB359 50ml Epoxy Adhesive Cartridge	
CB394-43	CB394 43ml Epoxy Adhesive Cartridge	
CB420-50	CB420 35ml Acrylic Adhesive Cartridge	
CB420-50E	CB420E 35ml Acrylic Adhesive Cartridge (REACH compliant version)	



## Adhesive Dispensers & Accessories

Part Number	Description
CB11	Adhesive Dispenser Slide, 1:1 Ratio, for use with CB100 Adhesive Dispenser used with CB250-50 & CB309-50 Adhesive Cartridges
CB21	Adhesive Dispenser Slide, 2:1 Ratio, for use with CB100 Adhesive Dispenser used with CB301-50 & CB359-50 Adhesive Cartridges
CB41	Adhesive Dispenser Slide, 4:1 Ratio, for use with CB100 Adhesive Dispenser used with CB394-43 Adhesive Cartridge
CB81	Adhesive Dispenser Slide, 8:1 Ratio, for use with CB100 Adhesive Dispenser used with CB200-40, CB420-50 & CB420-50E Adhesive Cartridges
CB100	Adhesive Dispenser
CB106	Adhesive Dispenser Mixing Tip for all Click Bond Adhesive Cartridges
CB904	Disposable Abrasive Pad
CB911	Solvent Wipe



# **Our Work is Measured Against the Highest Standards**

#### Click Bond is certified to the latest revisions of the ISO 9001 and AS9100 manufacturing process, and ISO 14001 environmental management standards.

As a provider of solutions supporting industry's highest performance applications, we recognize the criticality of delivering the highest quality products and that the ability to do so requires the highest quality processes. Quality is a commitment and responsibility shared between Click Bond, our supplier partners, and our customers.

Our team of internal auditors regularly reviews every aspect of Click Bond operations to verify that our company's systems and processes meet or exceed the requirements of these rigorous standards. Their reviews are validated by regular third party registrar and customer audits.

Click Bond's commitment to these standards is a source of pride. They provide critical oversight of the quality of our processes and, by extension, that of our products. Each demands continual improvement in our operations, stimulating innovation, quality, and delivery of increasing value to our customers.

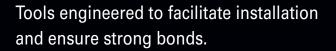
CLICKBOND.COM | +1-775-885-8000

Click Bond will consistently design, produce, and sell good product; comply with the requirements of AS9100 and ISO 14001; and continually improve the quality and environmental management system.

- Click Bond Quality Policy

Qua

# TOOLS

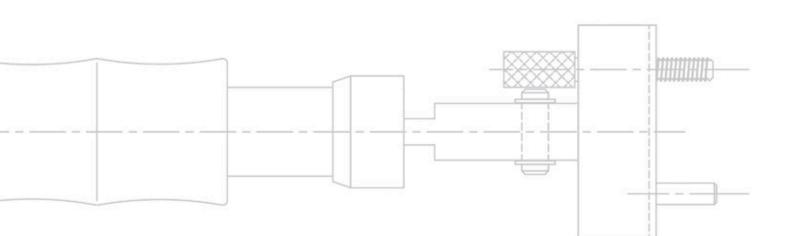






Our innovative approach to fasteners, regarding them as a system, extends to the tools we developed to support our products and enable their fast, consistent installation. Many of these are inspired by specific customer needs but resulted in capable, quality tools of benefit in wider application.

Click Bond mandrel pulling tools assist with the proper installation of our products incorporating flared or expanded sleeves. Calibrated bond strength testers confirm successful installation of adhesive-bonded fastener products, assist in validation of new or modified materials and processes, and verify effectiveness of installer training.



## Tools



Click Bond provides a range of installation and bond strength validation tools for use in conjunction with our bonded fastener products. Mandrel pulling tools facilitate proper installation of flared sleeves and FLEXBOND expanded sleeve nutplates. Bond strength testers verify proper installation of Click Bond nutplates and most studs, standoffs, and mounts.

## Features

- Installation tools for actuation of integral mandrels supplied with sleeved nutplates
- Bond strength testers deliver proof loading to Click Bond nutplates and select systems installation products

## Mandrel Pulling Tools

Installation tools complement certain Click Bond fastener products requiring actuation of mandrels for sleeve flaring or expansion.

## **Bond Strength Testers**

Bond strength testers permit verification of successful fastener installation following adhesive cure. Testers increase confidence in surface and adhesive preparation, particularly during process development and new installer familiarization.



### **Mandrel Pulling Tools**

Basic Part Number	Description
CB135	Flare Sleeve, Extended Float Repair Mandrel
CB747	Pneumatic Pulling Tool
CB749	Pulling Head
CB755	Auto Release Pulling Head
CB757	Pulling Head With 100° Nose piece (Used With Pneumatic Pulling Tool)
CB758	Limited Clearance Manual Pulling Tool
CB759	Auto Release, Flare Bond Pneumatic Pulling Tool
CB765	Pneumatic Pulling Tool for Installation of CB6490 Size 3 Nutplates
CB766	Cold Work Pulling Head
CB768	Pneumatic Pulling Tool
CB771	Sleeve Flaring Manual Pulling Tool
CB772	Manual Pulling Tool for Installation of CB6309 Nutplates
CB773	Manual Pulling Tool for Installation of CB6490 Nutplates
CB774	Manual Pulling Tool
CB776	Manual Pulling Tool for Installation of CB9530 Nutplates



Product images not to scale.

### **Bond Strength Testers**

	-
Basic Part Number	Description
CB602	Nutplate Pushoff Strength Tester
CB603	Adhesive Bond Strength Tester
CB609	Axial Tensile Tester for Studs & Standoffs
CB612	Axial Tensile Tester for Studs & Standoffs
CB623	Axial Tensile Tester, Snap Stud
CB633	Adhesive Bond Strength Tester for Right-Angle and Standoff Cable-Tie Mounts (CB4062, CB9762, CB4064, and CB9764)
CB634	Proof Load Tensile Tester
CB637	Adhesive Bond Strength Tester for Right-Angle Nutplates
CB643	Adhesive Bond Strength Tester for CB4020, CB4021, CB4022, and CB4023
CB644	Proof Load Tensile Tester
CB651	Pneumatic External Grip Nutplate Push Off Tester
CB652	Pneumatic External Grip Nutplate Push Off Tester
CB653	Manual Nutplate Pushoff Tester
CB670	Adhesive Bond Strength Tester for CB9120 & CB9151 Cable-Tie Mounts
CB671	Adhesive Bond Strength Tester for Pinchmount Standoffs
CB672	Adhesive Bond Strength Tester for Pinchmount Nutplates
CB673	Axial Tensile Tester for Studs & Standoffs
CB674	Proof Load Tester for Brackets
CB675	Proof Load Tester for Brackets

A representative of Click Bond Sales will help you determine the right tool for your application.



## Part Number Index



## **Part Number Index**

#### **CB1** SERIES

<b>CB11</b> Adhesive Dispenser Slide44
<b>CB100</b> Adhesive Dispenser
<b>CB106</b> Adhesive Dispenser Mixing Tip44
CB135 Repair Mandrel

#### **CB2** SERIES

CB21 Adhesive Dispenser Slide44
<b>CB200</b> Acrylic Structural Adhesive42
<b>CB200-40</b> Acrylic Adhesive Cartridge44
<b>CB250</b> Acrylic Structural Adhesive42
<b>CB250-50</b> Acrylic Adhesive Cartridge44
<b>CB2009</b> Two-Lug Standard Nutplate
<b>CB2011</b> One-Lug Standard Nutplate

#### **CB3** SERIES

CB300 Epoxy Structural Adhesive
<b>CB301</b> Epoxy Structural Adhesive42
<b>CB301-50</b> Epoxy Adhesive Cartridge44
<b>CB309</b> Epoxy Structural Adhesive42
<b>CB309-50</b> Epoxy Adhesive Cartridge44
<b>CB359</b> Epoxy Structural Adhesive
<b>CB359-50</b> Epoxy Adhesive Cartridge44
<b>CB394</b> High-Temperature Epoxy Structural Adhesive42
<b>CB394-43</b> Epoxy Adhesive Cartridge44
CB3000 Standard Base Stud12
<b>CB3001</b> Standard Base Locking-Thread Standoff13
<b>CB3005</b> Standard Base Threaded Bushing30
CB3009 Two-Lug Standard Nutplate 6

CB3011 One-Lug Standard Nutplate
<b>CB3019</b> Swivel Cable-Tie Mount17
<b>CB3200</b> Large Base Stud12
CB3201 Large Base Locking-Thread Standoff

#### **CB4** SERIES

CB41 Adhesive Dispenser Slide
<b>CB420</b> Acrylic Structural Adhesive
<b>CB420E</b> Acrylic Structural Adhesive42
<b>CB420-50</b> Acrylic Adhesive Cartridge44
CB420-50E Acrylic Adhesive Cartridge
<b>CB440</b> Polysulfide Sealant
CB4000 Composite Base Stud 12
<b>CB4001</b> Composite Base Locking-Thread Standoff13
<b>CB4002</b> Composite Base Locking-Thread Standoff13
<b>CB4009</b> Two-Lug Standard Nutplate
<b>CB4011</b> One-Lug Standard Nutplate 6
<b>CB4019</b> Composite-Base Swivel Cable-Tie Mount
<b>CB4020</b> Composite-Base Right-Angle Swivel Cable-Tie Mount17
CB4021 Standoff Swivel Cable-Tie Mount17
<b>CB4022</b> Right-Angle Nutplate Mount
<b>CB4023</b> Standoff Nutplate Mount
CB4064 Two-Way Standoff Cable-Tie Mount
<b>CB4097</b> Right-Angle Clasp Mount
<b>CB4132</b> Double-Nutplate PINCHMOUNT Bonded Bracket 19
<b>CB4200</b> Large Composite Base Stud12
<b>CB4201</b> Large Composite Base Locking-Thread Standoff 13

CB4231 Nutplate PINCHMOUNT Bonded Bracket 19
<b>CB4233</b> Standoff PINCHMOUNT Bonded Bracket19
<b>CB4512</b> Composite-Base Locking-Thread Standoff
<b>CB4516</b> Composite-Base Locking-Thread Standoff
<b>CB4519</b> Swivel Cable-Tie Mount17
<b>CB4520</b> Right-Angle Swivel Cable-Tie Mount17
<b>CB4521</b> Standoff Swivel Cable-Tie Mount17
<b>CB4522</b> Right-Angle Nutplate Mount
CB4523 Standoff Nutplate Mount
<b>CB4560</b> Cable-Tie Mount16
<b>CB4561</b> Transverse Cable-Tie Mount
<b>CB4564</b> Two-Way Standoff16

#### **CB5** SERIES

<b>CB5000</b> Small Base Stud12
<b>CB5001</b> Small Base Locking-Thread Standoff13
<b>CB5005</b> Small Base Threaded Bushing30
<b>CB5006</b> Threaded Bushing30
<b>CB5007</b> Through-Hole Bushing31
<b>CB5055</b> LoMas Screw35
<b>CB5906</b> PANDOR Flush Tension Head Sleeve24
<b>CB5907</b> PANDOR Protruding Head Sleeve24
<b>CB5908</b> PANDOR Flush Head Sleeve24
<b>CB5946</b> PANDOR Flush Tension Head Sleeve24
<b>CB5947</b> PANDOR Protruding Head Sleeve24
CB5948 PANDOR Flush Head Sleeve

#### **CB6** SERIES

<b>CB602</b> Nutplate Pushoff Strength Tester
<b>CB603</b> Adhesive Bond Strength Tester
<b>CB609</b> Axial Tensile Tester
<b>CB612</b> Axial Tensile Tester48
<b>CB623</b> Axial Tensile Tester
<b>CB633</b> Adhesive Bond Strength Tester48
<b>CB634</b> Proof Load Tensile Tester
<b>CB637</b> Adhesive Bond Strength Tester48
<b>CB643</b> Adhesive Bond Strength Tester48
<b>CB644</b> Proof Load Tensile Tester
<b>CB651</b> Pneumatic Nutplate Push-Off Tester48
<b>CB652</b> Pneumatic Nutplate Push-Off Tester48
<b>CB653</b> Manual Nutplate Push-Off Tester
<b>CB670</b> Adhesive Bond Strength Tester
<b>CB671</b> Adhesive Bond Strength Tester48
<b>CB672</b> Adhesive Bond Strength Tester48
<b>CB673</b> Axial Tensile Tester
<b>CB674</b> Proof Load Tester
<b>CB675</b> Proof Load Tester
<b>CB6003</b> No-Lug Standard Nutplate
<b>CB6008</b> One-Lug Sealed Nutplate7
<b>CB6009</b> Two-Lug Standard Nutplate
<b>CB6010</b> Two-Lug Sealed Nutplate7
<b>CB6011</b> One-Lug Standard Nutplate
CB6012 Two Nut Channel Nutplate

## Part Number Index



CB6013 Three Nut Channel Nutplate
<b>CB6014</b> Two-Lug Standard Nutplate
<b>CB6109</b> Two-Lug Sleeved Nutplate 7
<b>CB6209</b> Two-Lug Sleeved Nutplate 7
<b>CB6307</b> Corner Sleeved Nutplate 7
<b>CB6309</b> Two-Lug Sleeved Nutplate 7
<b>CB6310</b> Two-Lug Sealed Sleeved Nutplate 7
CB6311 One-Lug Sleeved Nutplate 7
<b>CB6347</b> Corner Sleeved Nutplate 7
<b>CB6349</b> Two-Lug Sleeved Nutplate 7
<b>CB6490</b> Two-Lug Sealed Sleeved Nutplate 7

#### **CB7** SERIES

#### **CB8** SERIES

CB81 Adhesive Dispenser Slide
CB8008 One-Lug Sealed Nutplate 7
<b>CB8009</b> Two-Lug Standard Nutplate 6
CB8010 Two-Lug Sealed Nutplate 7
CB8011 One-Lug Standard Nutplate

#### **CB9** SERIES

CB91 Acrylic Adhesive Kit
<b>CB92</b> Acrylic Adhesive Kit
<b>CB93</b> Epoxy Adhesive Kit44
<b>CB94</b> Epoxy Adhesive Kit44
<b>CB95</b> Acrylic Adhesive Kit
<b>CB96</b> Sealant Kit
<b>CB97</b> Epoxy Adhesive Kit44
CB98 Acrylic Adhesive Kit
<b>CB911</b> Solvent Wipe44
<b>CB904</b> Disposable Abrasive Pad44
<b>CB9029</b> Through-Hole Spacer-Insert Bushing31
<b>CB9060</b> Blind-Thread Insert Bushing
<b>CB9061</b> Spacer-Insert Threaded Bushing30
<b>CB9077</b> Through-Hole Countersunk Spacer-Insert Bushing31
CB9084 Locking-Thread Bushing
<b>CB9085</b> Small-Base Locking-Thread Bushing
<b>CB9101</b> Blind-Thread Small Insert Bushing30
<b>CB9112</b> Small-Base Locking-Thread Bushing30
CB9120 Standard Cable-Tie Mount16
CB9122 Through-Hole Countersunk Bushing31

CB9151 Transverse Cable-Tie Mount
<b>CB9170</b> Insulation Blanket Mount Receptacle
<b>CB9173</b> Insulation Blanket Mount Receptacle
<b>CB9174</b> Insulation Blanket Mount Retainer
<b>CB9188</b> Single-Line Clamp Support
<b>CB9197</b> Two-Lug Standard Nutplate
CB9205 Webbing Strap-Loop Mount
<b>CB9206</b> Insulation Blanket Mount Receptacle
<b>CB9208</b> Insulation Blanket Mount Retainer
<b>CB9210</b> Insulation Blanket Mount Receptacle
<b>CB9212</b> Double-Line Clamp Support
CB9257 Cable-Tie Tree Mount
CB9297 Standard Clasp Mount
CB9302 Standard Cable-Tie Mount
<b>CB9356</b> Two-Lug Sealed Nutplate
<b>CB9382</b> Two-Lug Sleeved Nutplate
<b>CB9392</b> Two-Lug Sleeved Nutplate
<b>CB9459</b> PEEK Cable Tie
<b>CB9461</b> Composite Base Stud
CB9522 High-Shock Very Large Base Stud12
<b>CB9530</b> Two-Lug Sealed Sleeved Nutplate 7
CB9532 Cable Clamp Cushion
<b>CB9650</b> Insulation Blanket Mount Retainer
<b>CB9651</b> Insulation Blanket Mount Retainer
<b>CB9653</b> Insulation Blanket Mount Retainer
<b>CB9787</b> Transverse Cable-Tie Mount
<b>CB9788</b> Flush Tie-Down Ring
CB9789 Fixed Tie-Down Ring

#### **CP** SERIES

CP62 Small Click Patch	3
CP125 Standard Click Patch	}
CP200 Large Click Patch	3

#### **JK5** SERIES

JK5501 BOLTMOD Protruding Shear-Head Sleeve25
JK5502 BOLTMOD 100° Flush Shear-Head Sleeve25
JK5506 BOLTMOD 100° Flush Tension-Head Sleeve
JK5507 BOLTMOD Protruding Tension-Head Sleeve25
JK5541 BOLTMOD Protruding Shear-Head Sleeve25
JK5542 BOLTMOD 100° Flush Shear-Head Sleeve25
JK5546 BOLTMOD 100° Flush Tension-Head Sleeve
JK5547 BOLTMOD Protruding Tension-Head Sleeve25
JK5701 BOLTMOD Protruding-Head Sleeve, Metric25
JK5702 BOLTMOD 100° Flush Shear-Head Sleeve, Metric 25
JK5706 BOLTMOD 100° Flush Tension-Head Sleeve, Metric 25
JK5721 BOLTMOD Protruding-Head Sleeve, Metric25
JK5722 BOLTMOD 100° Flush Shear-Head Sleeve, Metric 25
JK5726 BOLTMOD 100° Flush Tension-Head Sleeve, Metric 25





2151 Lockheed Way Carson City, NV 89706 +1.775.885.8000 CLICKBOND.COM

©2016 Click Bond, Inc. All rights reserved. Click Bond and the stylized logo, LoMas, CLICK PATCH, FLEXBOND, PINCHMOUNT, PANDOR, BOLTMOD, and ACRES are trademarks or registered trademarks of Click Bond, Inc. Registered, U.S. Patent and Trademark Office.

